Maiden General Försäkrings AB Solvency and Financial Condition Report (SFCR)

For the twelve month period ending December 31, 2019

Contents

Fc	orward Lo	ooking Statements	. 6
1.	Introd	uction	. 6
2.	Busine	ess and Performance	. 8
	2.1. THE	COMPANY	. 8
	2.1.1.	NAME AND LEGAL FORM	. 8
	2.1.2. CONTAC	NAME AND CONTACT DETAILS OF THE SUPERVISORY AUTHORITY, AND NAME AND T DETAILS OF THE GROUP SUPERVISOR	
	2.1.3.	NAME AND CONTACT DETAILS OF THE EXTERNAL AUDITOR	. 8
	2.1.4.	DESCRIPTION OF THE HOLDERS OF QUALIFYING HOLDINGS	. 9
	2.1.5.	GROUP STRUCTURE CHART	. 9
	2.1.6.	MATERIAL LINES OF BUSINESS BY SEGMENT AND GEOGRAPHICAL REGION	. 9
	2.1.7.	SIGNIFICANT EVENTS WITH A MATERIAL IMPACT	. 9
	2.2. UNE	DERWRITING PERFORMANCE	. 9
	2.3. PER	FORMANCE OF INVESTMENTS	10
	2.3.1.	INCOME AND EXPENSES ARISING BY ASSET CLASS	10
	2.3.2.	GAINS/LOSSES RECOGNISED IN EQUITY	10
	2.3.3.	INFORMATION ABOUT INVESTMENTS IN SECURITIZATIONS	10
	2.4. OT⊦	IER MATERIAL INCOME & EXPENSES INCURRED	10
	2.5. ANY	OTHER MATERIAL INFORMATION	11
3.	Gover	nance Structure	12
	3.1. OVE	RVIEW OF GOVERNANCE STRUCTURE	12
	3.1.1. RESPON	MANAGEMENT STRUCTURE: ROLES, RESPONSBILITIES AND SEGREGATION OF SIBILITIES	12
	3.1.2.	MATERIAL CHANGES IN SYSTEM OF GOVERNANCE	14
	3.1.3.	REMUNERATION POLICY AND PRACTICES	14
	3.1.3.1.	PRINCIPLES OF REMUNERATION	14
	3.1.3.2. VARIABL	PERFORMANCE CRITERIA FOR ENTITELEMENT TO SHARE OPTIONS, SHARES, OR E COMPONENTS OF REMUNERATION	15
	3.1.3.3. CENTRA	MAIN CHARACTERISTICS OF PENSION SCHEMES FOR MANAGEMENT AND	15

		MATERIAL TRANSACTIONS WITH SHAREHOLDERS, PERSONS WHO EXERCISE	15
		NESS AND PROPRIETY REQUIREMENTS	
			. 13
	3.2.1. CENTRA	DESCRIPTION OF THE FIT AND PROPER REQUIREMENTS OF MANAGEMENT AND L FUNCTIONS	. 15
	3.2.2.	DESCRIPTION OF THE PROCESS FOR ASSESSING THE FIT AND PROPER	
		EMENTS OF MANAGEMENT AND CENTRAL FUNCTIONS	
3	.3. RISK	(MANAGEMENT	. 17
	3.3.1.	DESCRIPTION OF THE RISK MANAGEMENT SYSTEM	17
	3.3.2. THE CON	DESCRIPTION OF HOW THE RISK MANAGEMENT FUNCTION IS INTEGRATED INTO MPANY STRUCTURE AND DECISION MAKING PROCESS	18
	3.4. OW	N RISK SOLVENCY ASSESSMENT (ORSA)	. 19
	3.4.1. ORGANI	DESCRIPTION OF THE ORSA PROCESS AND HOW THE ORSA IS INTEGRATED INTO T SATION STRUCTURE AND DECISION MAKING PROCESS	
	3.4.2.	REVIEW CYCLE OF ORSA	
	-	HOW SOLVENCY NEEDS HAVE BEEN DETERMINED GIVEN THE RISK PROFILE AND	- 20
		PITAL MANAGEMENT ACTIVITES AND RISK MANAGEMENT SYSTEMS INTERACT	. 20
	3.5. INT	ERNAL CONTROLS AND COMPLIANCE	. 21
	3.5.1.	DESCRIPTION OF THE INTERNAL CONTROL SYSTEM	21
	3.5.2.	DESCRIPTION OF THE COMPLIANCE FUNCTION	22
	3.6. INT	ERNAL AUDIT	22
	3.6.1.	DESCRIPTION OF THE INTERNAL AUDIT FUNCTION	22
	3.6.2.	HOW THE INTERNAL AUDIT FUNCTION REMAINS INDEPENDENT AND OBJECTIVE	23
	3.7. ACT	UARIAL FUNCTION	23
	3.8. OUT	rsourcing	24
		DESCRIPTION OF THE OUTSOURCING POLICY AND INFORMATION ON ANY CRITICA ONS THAT HAVE BEEN OUTSOURCED, INCLUDING THE JURISDICTION IN WHICH THE PROVIDERS ARE LOCATED	Ξ
		ASSESSMENT OF THE ADEQUACY OF THE SYSTEM OF GOVERNANCE TO THE NATUF ND COMPLEXITY OF THE RISKS INHERENT IN THE BUSINESS	
	3.10.	OTHER MATERIAL INFORMATION REGARDING THE SYSTEM OF GOVENANCE	25
4	. Risk P	rofile	26

	4.1. RISK	PROFILE BY RISK CATEGORY	26
	4.1.1.	UNDERWRITING RISK	26
	4.1.2.	MARKET RISK	28
	4.1.3.	CREDIT RISK	29
	4.1.4.	LIQUIDITY RISK	30
	4.1.5.	OPERATIONAL RISK	31
	4.1.6.	OTHER MATERIAL RISKS	32
		EXPOSURE, INCLUDING EXPOSURE ARISING FROM OFF BALANCE SHEET POSITION TRANSFER OF RISK TO SPECIAL PURPOSE VEHICLES	
	4.2.1.	MEASURES USED TO ASSESS RISKS AND ANY MATERIAL CHANGES	32
	4.2.2.	DESCRIPTION OF THE MATERIAL RISKS AND ANY MATERIAL CHANGES	33
		DESCRIPTION OF HOW ASSETS HAVE BEEN INVESTED IN ACCORDANCE WITH THE IT PERSONS PRINCIPLE'	34
	4.3. MAT	FERIAL RISK CONCENTRATIONS	34
		HNIQUES USED FOR MITIGATING RISKS AND THE PROCESS FOR MONITORING THE JED EFFECTIVENESS OF THESE RISK MITIGATION TECHNIQUES	35
	-	JIDITY RISK: THE TOTAL AMOUNT OF EXPECTED PROFIT INCLUDED IN FUTURE	35
		SENSITIVITY: METHODS USED, ASSUMPTIONS MADE AND THE RESULTS OF STRESS FOR MATERIAL RISKS AND EVENTS	
	4.7. OTH	ER MATERIAL INFORMATION REGARDING RISK PROFILE	36
5.	Solven	cy Valuation	37
	5.1. ASSE	ETS	37
	DESCRIPT	SEPERATELY FOR EACH MATERIAL CLASS OF ASSETS, THE VALUE OF THE ASSETS, A TION OF THE BASES, METHODS AND MAIN ASSUMPTIONS USED FOR THE ON FOR SOLVENCY PURPOSES	
	BETWEER	DESCRIPTION OF MATERIAL DIFFERENCES, QUANTITATIVE AND QUALITATIVE, N THE VALUATION BASES, ASSUMPTIONS AND METHODS USED FOR THE VALUATIO VENCY PURPOSES AND THOSES USED FOR VALUATION IN THE FINANCIAL	
		ENTS	
	5.2. TECH	HNICAL PROVISIONS	38

		VALUATION, VALUATION BASES, ASSUMPTIONS AND METHODS TO DERIVE THE DF TECHNICAL PROVISIONS FOR SOLVENCY PURPOSES	38
	5.2.2. PROVISI	THE LEVEL OF UNCERTAINTY ASSOCIATED WITH THE VALUE OF TECHNICAL ONS	40
	METHO	SEPERATELY FOR EACH MATERIAL LINE OF BUSINESS, A QUALITATIVE AND ITATIVE EXPLANATION OF ANY MATERIAL DIFFERENCES BETWEEN THE BASES, DS AND MAIN ASSUMPTIONS USED FOR THE VALUATION FOR SOLVENCY PURPOSES OSE USED FOR VALUATION IN ITS FINANCIAL STATEMENTS	
	5.2.4.	MATCHING ADJUSTMENT	41
	5.2.5.	VOLATILITY ADJUSTMENT	41
	5.2.6.	TRANSITIONAL RISK-FREE INTEREST RATE-TERM STRUCTURE	41
	5.2.7.	TRANSITIONAL DEDUCTION	41
	5.2.8. 42	RECOVERABLES FROM REINSURANCE CONTRACTS AND SPECIAL PURPOSES VEHICL	.ES
	5.2.9. OF TEC⊦	MATERIAL CHANGES IN THE RELEVANT ASSUMPTIONS MADE IN THE CALCULATION	
	5.3. OTH	HER LIABILITIES	42
	5.3.1. VALUE C	VALUATION, VALUATION BASES, ASSUMPTIONS AND METHODS TO DERIVE THE DF OTHER LIABILITIES FOR SOLVENCY PURPOSES	42
	METHO	SEPERATELY FOR EACH MATERIAL LINE OF BUSINESS, A QUALITATIVE AND ITATIVE EXPLANATION OF ANY MATERIAL DIFFERENCES BETWEEN THE BASES, DS AND MAIN ASSUMPTIONS USED FOR THE VALUATION FOR SOLVENCY PURPOSES OSE USED FOR VALUATION IN ITS FINANCIAL STATEMENTS	
	5.4. VER	RIFICATION OF EQUIVALENCE	42
		HER MATERIAL INFORMATION REGARDING THE VALUATION OF ASSETS AND IES FOR SOLVENCY PURPOSES	43
6.	Capita	al Management	44
	6.1. OV	ERVIEW	44
		CAPITAL MANAGEMENT POLICY: OBJECTIVES, POLICIES AND PROCESSES, INCLUDIN 1ATION ON THE TIME HORIZON USED FOR BUSINESS PLANNING AND ON ANY AL CHANGES OVER THE PERIOD	
	6.1.2.	AMOUNT AND QUALITY OF OWN FUNDS CATEGORIZED FOR EACH TIER	44
	6.1.3.	ELIGIBLE OWN FUNDS CATEGORIZED BY TIERS TO COVER SCR	44

6.1.4.	ELIGIBLE OWN FUNDS CATEGORIZED BY TIERS TO COVER MCR	44
	QUANTITATIVE AND QUALITIATIVE EXPLANATION OF ANY MATERIAL DIFFERENCES IN EQUITY IN FINANCIAL STATEMENTS AND THE EXCESS OF ASSETS OVER LIABILITIES IN LATED FOR SOLVENCY PURPOSES	S
6.1.6.	TRANSITIONAL ARRANGEMENTS	45
6.1.7.	ANCILLARY OWN FUNDS	45
	DESCRIPTION OF ANY ITEM DEDUCTED FROM OWN FUNDS AND A BRIEF PTION OF ANY SIGNIFICANT RESTRICTION AFFECTING THE AVAILABILITY AND ERABILITY OF OWN FUNDS	45
6.2. REC	GULATORY CAPITAL REQUIREMENTS	45
6.2.1.	SCR AND MCR REQUIREMENTS AT THE END OF THE REPORTING PERIOD	45
6.2.2.	THE AMOUNT OF THE SCR SPLIT BY RISK MODULES	46
6.2.3. WHICH	INFORMATION ON WHETHER SIMPLIFIED CALCULATIONS ARE USED AND FOR RISK MODULES AND SUB MODULES OF THE STANDARD FORMULA	46
	INFORMATION ON WHETHER AND FOR WHICH PARAMETERS OF THE STANDARD LA THE UNDERTAKING IS USING UNDERTAKING SPECIFIC PARAMETERS PURSUANT 107(7)	
THE OPT	WHERE APPLICABLE, A STATEMENT THAT THE MEMBER STATE HAS MADE USE OF FION PROVIDED FOR IN THE THIRD SUBPARAGRAPH OF ARTICLE 51(2) OF DIRECTIVE 38/EC	
THE UNI DIRECTI	UNLESS 2(E)IS YES, THE IMPACT OF ANY UNDERTAKING SPECIFIC PARAMETERS TH DERTAKING IS REQUIRED TO USE IN ACCORDANCE WITH ARTICLE 110 OF THAT VE AND THE AMOUNT OF ANY CAPITAL ADD-ON APPLIED TO THE SCR TOGETHER ONCISE INFORMATION ON ITS JUSTIFICATION BY THE SUPERVISORY AUTHORITY	
6.2.7.	INFORMATION ON THE INPUTS USED TO CALCULATE THE MCR	
6.2.8.	ANY MATERIAL CHANGES TO THE SCR AND MCR OVER THE REPORTING PERIOD AN ASONS FOR SUCH CHANGES	١D
6.3. DUI	RATION BASED EQUITY BASED RISK SUB MODULE	47
6.4. APF	PROVED INTERNAL CAPITAL MODEL	47
	NTIFICATION OF ANY NON-COMPLIANCE WITH THE MCR OR THE SCR	
6.6. AN	Y OTHER MATERIAL INFORMATION	47

Forward Looking Statements

Certain statements in this report are forward looking statements. These forward looking statements can be identified by the use of forward looking terminology including the terms "believes", "expects", "estimates", "anticipates", "intends", "may", "will" or "should" or in each case, their negative, or other variations or comparable terminology. These forward looking statements reflect the Company's current expectations concerning future events. They involve various risks, uncertainties and other factors which may cause the actual results, performance or achievements of the Company, third parties or the industry to be materially different from any future results, performance or achievements expressed or implied by such forward looking statements. Such risks, uncertainties and other factors include, amongst other things, general economic and business conditions, industry trends, competition, changes in regulation, currency fluctuations, changes in business strategy or development and political and economic uncertainty. There can be no assurance that the results and events contemplated by these forward looking statements will in fact occur.

1. Introduction

Maiden General Försäkrings, AB. ("Maiden GF" or the "Company"), corporation number 516406-1003, is licensed to underwrite direct and indirect insurance for Class 16 – other financial loss. Maiden GF is domiciled in Sweden however coverage is provided throughout Europe under the "Provision of Freedom of Services" where passports have been granted.

Maiden GF is a subsidiary of Maiden Holdings, Ltd. ("Maiden" or the "Group"). Maiden is a Bermuda headquartered holding company which is traded on the NASDAQ (MHLD).

This Solvency and Financial Condition Report ("SFCR") has been prepared to assist stakeholders to understand the capital position of the Company under the Solvency II framework.

The Company has ensured that it is Solvency II ("SII") compliant since it came it was incorporated in 2016. There were no significant changes to the system of governance, risk management system or capital management during 2019.

There have been no material changes during 2019 to the reporting requirements of the Company and the Company continues to file QRTs quarterly, with an additional QRT reported annually. Within these reports the Company considers its solvency under SII standards and valuation methodologies. There is further information in the SFCR on how the valuation for solvency purposes varies from the valuation for accounting purposes. The Company continues to have adequate capital under the valuation for solvency purposes basis.

The Company monitors capital adequacy as part of its continual capital management activities and currently exceeds the Company's risk based benchmark for meeting capital adequacy. In addition, the Company has completed an Own Risk Solvency Assessment ("ORSA") which demonstrates that the Company has adequate capital cover and options to reduce risk where necessary. The greatest risk exposure is within underwriting risk. There is further information in the SFCR on how the Company manages these risks, and how the risks are mitigated against.

The risks that the Company is exposed to have been identified and appropriate mitigation measures have been put in place. The risks evaluated as posing the highest threat are:

- Business Development Risk: The risk that the new business that the Company underwrites does not perform as anticipated, that profitability is lower than projected nor that not enough new business is acquired.
- Concentration Risk: The risk that the Company must deliver a portfolio of new business suitably diversified by client, geography and product. The Company has a strategic goal to diversify the business and has made significant progress on this during 2019.
- Data Risk: The risk that data received from Third Party Administrators ("TPAs") relating to policies or claims is of poor quality. Obligations for data provision are included in contracts with TPAs and data received is monitored regularly for quality and accuracy.
- General Data Protection Regulation ("GDPR") Risk: The risk that GDPR regulations are breached. GDPR requirements are monitored at a program level, are included in product launch requirements and are regularly monitored to ensure continued compliance.

To counter the risks above, the Company is pursuing business opportunities from a range of sources, and all new business opportunities will undergo a rigorous analysis, including stress testing, to ensure robust pricing.

There have been no material changes during 2019 to the risks that the Company is exposed to.

The Company is currently assessing the impact of the coronavirus pandemic on its business. This does not have any impact on the reporting period (January 1st 2019 – December 31st 2019). However given the scale of the spread of the disease, and the nature of the Company's insurance products, the disease will have an impact to losses incurred to the Company in 2020, and potentially beyond. Initial assessment indicates that the Company will continue to meet its target solvency margin. Further, more detailed assessments will be undertaken, and solvency will continue to be assessed as the impact of this pandemic becomes better understood.

Update to SFCR (August 2020): This SFCR reflects the revised SII classification of the Company's underwriting risks. The underwritten business is now classified as Miscellaneous Financial Loss.

2. Business and Performance

2.1.THE COMPANY

2.1.1. NAME AND LEGAL FORM

The Company is Maiden General Försäkrings AB, incorporated in Sweden, corporation number 516406-1003. The legal form of the Company is a Swedish aktiebolag (AB).

2.1.2. NAME AND CONTACT DETAILS OF THE SUPERVISORY AUTHORITY, AND NAME AND CONTACT DETAILS OF THE GROUP SUPERVISOR

Finansinspektionen is the supervisory authority of the Company.

Finansinspektionen Box 7821 103 97 Stockholm

Tel: + 46 8 408 980 00 Fax: + 46 8 24 13 35

The Bermuda Monetary Authority is the Group supervisor.

Bermuda Monetary Authority BMA House 43 Victoria Street Hamilton, Bermuda

Tel: (441) 295 5278 Fax: (441) 292 7471

Note that effective March 16, 2020, Maiden Reinsurance, Ltd. completed its re-domestication to the State of Vermont in the U.S. The Vermont Department of Financial Regulation will now be the Group supervisor.

2.1.3. NAME AND CONTACT DETAILS OF THE EXTERNAL AUDITOR

The accounts are audited by Rådek AB.

Rådek AB Rademachergatan 6 PO Box Number 4082 630 04 Eskilstuna

Tel: + 46 16 13 35 80 Fax: + 46 16 14 02 50

2.1.4. DESCRIPTION OF THE HOLDERS OF QUALIFYING HOLDINGS

All shares issued and outstanding for the Company are owned by Maiden Holdings, Ltd., a company incorporated in Bermuda.

2.1.5. GROUP STRUCTURE CHART

The position of the Company within the Group as at 31 December 2019 is as shown in the diagram below:



Diagram 1: Company position within Group Structure

2.1.6. MATERIAL LINES OF BUSINESS BY SEGMENT AND GEOGRAPHICAL REGION

Products to be underwritten will be payment protection insurance or stand alone income protection, in which the benefits are payable in the event of unemployment or hospitalization, and hospitalization cover. As the Company is still building its insurance portfolio, for 2019 the only products underwritten in the Company's portfolio are payment protection insurance and stand alone income protection.

During 2019 the Company underwrote business in Denmark, Sweden, Norway, Ireland and Germany. The material geographic regions are considered to be Denmark and Sweden.

2.1.7. SIGNIFICANT EVENTS WITH A MATERIAL IMPACT

There have been no significant events with a material impact on the Company.

2.2. UNDERWRITING PERFORMANCE

Underwriting performance by line of business:

€'000	Payment Prote	ction Insurance
	2019	2018
Premiums written	5,103	3,088
Premiums earned	5,061	3,088
Commission Expense	(3,118)	(2,030)
Claims incurred	(1,165)	(740)
Underwriting Income	778	318

Underwriting performance by geographical area:

€'000	2019				2018
	Denmark	Sweden	Other	Total	Scandinavia
Premiums written	2,878	2,076	149	5,103	3,088
Premiums earned	2,845	2,070	146	5,061	3,088
Commission Expense	(1,708)	(1 <i>,</i> 357)	(53)	(3,118)	(2,030)
Claims incurred	(707)	(381)	(77)	(1,165)	(740)
Underwriting Income	430	332	16	778	318

2.3.PERFORMANCE OF INVESTMENTS

2.3.1. INCOME AND EXPENSES ARISING BY ASSET CLASS

€′000	31/12/2019	Total Return	Total Return %
Corporate Bonds	5,493	26	0.5%
Cash	3,775	(12)	(0.3%)

The investment return of €26,000 is before investment management fees of €4,000.

2.3.2. GAINS/LOSSES RECOGNISED IN EQUITY

An unrealized gain on corporate bonds of €83,000 was booked to equity in 2019. (2018: €24,000 loss).

2.3.3. INFORMATION ABOUT INVESTMENTS IN SECURITIZATIONS

The Company has no investments in securitizations.

2.4. OTHER MATERIAL INCOME & EXPENSES INCURRED

Revenues are from premiums on our insurance policies and income generated from our investment portfolio.

Expenses consist largely of claims costs, commission and operating expenses.

Claim costs have three main components:

- losses paid, which are actual cash payments to insureds, net of recoverables from reinsurers;
- change in In Course of Payment reserves, which represent the best estimate of the likely settlement amount for known claims, less the portion that can be recovered from reinsurers; and
- change in Incurred But Not Reported reserves, which are reserves established for claims that have occurred but have not yet been reported to the Company. The portion recoverable from our reinsurers is deducted from the gross estimated loss.

Commissions are usually calculated as a percentage of premiums and depend on the market and line of business. Commission and other acquisition expenses are reported after: (1) deducting commissions received on ceded reinsurance; (2) deducting the part of commission and other acquisition expenses relating to unearned premiums; and (3) including the amortization of any previously deferred commission and other acquisition expenses.

Operating expenses include administration expenses, professional fees and other general operating expenses.

Expense Type (€'000)	For the 12 Months	For the 12 Months
	Ended Dec 31, 2019	Ended Dec 31, 2018
Net loss and loss adjustment expenses	1,165	740
Commission and other acquisition expenses	3,118	2,030
General and administrative expenses	323	235
Total Expenses	4,606	3,005

2.5. ANY OTHER MATERIAL INFORMATION

There is no other material information regarding the business and performance of the Company.

3. Governance Structure

3.1. OVERVIEW OF GOVERNANCE STRUCTURE

3.1.1. MANAGEMENT STRUCTURE: ROLES, RESPONSBILITIES AND SEGREGATION OF RESPONSIBILITIES

The Company has established a Corporate Governance Framework which ensures that the Company's Board of Directors ("Board") is the focal point of the governance system and is ultimately accountable and responsible for the Company's performance and conduct. To ensure that the Board fully discharges its responsibilities and stewardship in an acceptable fashion, the Board has established an appropriate number of functions, each with clear responsibilities and each of which reports to the Board.

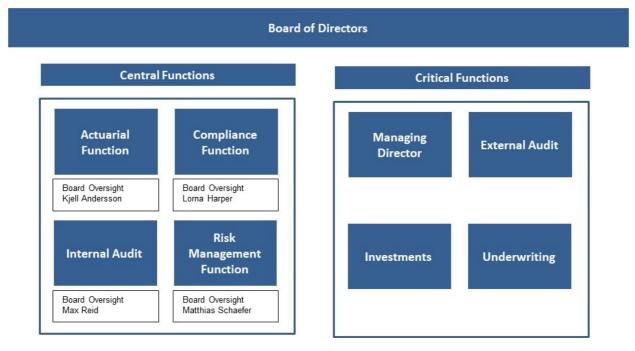


Diagram 2: Governance Structure

Note: Effective March 24th, 2020 board oversight of the Compliance Function is Max Reid (Chairman).

Board of Directors

The Board is responsible for setting appropriate strategies and policies, for providing effective and prudent oversight of functions regardless of the extent to which functions are outsourced, and for monitoring the financial performance of the Company. The Board meets as warranted, but no less than three times a year. The Managing Director regularly keeps the Board of Directors appraised of significant issues and events.

The central functions each have a nominated Board member that is responsible for overseeing that function.

Central Function	Board Oversight
Actuarial Function	Kjell Andersson
Compliance Function	Lorna Harper *
Internal Audit Function	Max Reid (Chairman)
Risk Management Function	Matthias Schaefer

* Effective March 24th, 2020 board oversight of the Compliance Function is Max Reid (Chairman).

At each Board meeting, there is a functional area update, where the Board is informed on the activities within each central function area since the prior Board meeting.

Central Functions

Actuarial Function

The Actuarial Function is responsible for the development of the Technical Guidelines including Technical Calculations and implementing the methodologies agreed for calculating technical insurance reserves and technical insurance provisions on an on-going basis. In addition, the Actuarial Function assists in the preparation of the quarterly and annual assessment of capital requirements and the ORSA. This function reports at least annually to the Board.

Compliance Function

The Compliance Function monitors and reports on the Company's requirement to be in compliance with all applicable laws and regulatory requirements. This function reports at least annually to the Board.

Internal Audit

The Internal Audit Function examines and evaluates the functioning, effectiveness and efficiency of the internal control system and system of governance and makes recommendations for improvements. This function is an independent function within the Maiden group, reporting directly to the Board at least annually.

Risk Management Function

The Risk Management Function is responsible for determining the risk appetite and risk tolerance of the Company, identifying and monitoring all the risks that the Company is exposed to and for implementing the risk management framework into the day to day business of the Company.

Critical Functions

Managing Director

The Managing Director leads the business and executes the decisions of the Board. The Managing Director exercises sufficient control over services providers and ensures compliance with data protection and legal requirements.

External Audit Function

External Audit provides an independent review of the Company. Their audit work will be selected based on their own risk assessment of the Company and suggestions for improvement will be made where weaknesses are identified.

Investments

The Investment Committee is responsible for overseeing the performance of the investments of the Company. This Committee will meet at least three times annually to review investment performance and monitor that investments are in adherence to the Investment Policy.

Underwriting

The Board has delegated the assessment of new business proposals or material changes to existing insurance programs to the management of the Company (specifically the Managing Director, or two Board members). Underwriting approval will only be given when an assessment is undertaken which ensures that the business proposals meet with the strategic direction of the Company and that the pricing is adequate. There are agreed delegated authority limits which allow for a systematic and controlled escalation of underwriting proposals to the Board where necessary.

The system of governance above has been established to ensure segregation of duties where appropriate and clear responsibilities for each function.

3.1.2. MATERIAL CHANGES IN SYSTEM OF GOVERNANCE

There have been no material changes in the system of governance through the reporting period.

3.1.3. REMUNERATION POLICY AND PRACTICES

3.1.3.1. PRINCIPLES OF REMUNERATION

The Remuneration Policy has been set with the aim of promoting effective risk management and preventing excessive risk taking.

The Non-Executive Director and Managing Director are remunerated by the Company. The Non-Executive Director receives a fixed salary determined annually by the Chairman of the

Company. The Managing Director receives a fixed salary which is subject to performance bonuses and this remuneration is determined annually by the shareholder of the Company.

Other positions within the Company considered to have a degree of influence of the Company's risk level are the Chairman and Directors. These individuals do not receive any remuneration from the Company and are remunerated by a group company.

3.1.3.2. PERFORMANCE CRITERIA FOR ENTITELEMENT TO SHARE OPTIONS, SHARES, OR VARIABLE COMPONENTS OF REMUNERATION

No share options, shares or variable remuneration are provided by the Company during the reporting period.

3.1.3.3. MAIN CHARACTERISTICS OF PENSION SCHEMES FOR MANAGEMENT AND CENTRAL FUNCTIONS

The Company does not have any pension schemes.

3.1.4. MATERIAL TRANSACTIONS WITH SHAREHOLDERS, PERSONS WHO EXERCISE SIGNIFICANT CONTROL AND MANAGEMENT

During the period ended December 31, 2019, no dividends were paid from the Company to the Shareholder and there were no material transactions with persons who exercise significant control.

3.2. FITNESS AND PROPRIETY REQUIREMENTS

3.2.1. DESCRIPTION OF THE FIT AND PROPER REQUIREMENTS OF MANAGEMENT AND CENTRAL FUNCTIONS

Members of the Board of directors and persons performing central functions must have the skills required to manage and supervise the Company. Collectively there must be sufficient knowledge and professional experience in:

a) Insurance, reinsurance and financial markets: The awareness and understanding of the business and economic environment in which the Company operates.

b) Strategy and business models of the Company: A detailed understanding of the Company's business strategy and model.

c) Governance systems: The awareness and understanding of the Company's risks and the capability of managing them and the ability to assess the effectiveness of the Company's arrangements to deliver effective governance, oversight and controls.

d) Financial and actuarial analysis: The ability to understand and interpret the financial and actuarial information provided by other functions and take it into account in the decision-making process.

e) Legislation and regulations applicable to the Company: The awareness and understanding of the regulatory framework in which the Company operates.

In addition, the Board and central functions must be honest and ethical in their personal and professional behaviour. This includes the disclosure of conflicts of interest.

3.2.2. DESCRIPTION OF THE PROCESS FOR ASSESSING THE FIT AND PROPER REQUIREMENTS OF MANAGEMENT AND CENTRAL FUNCTIONS

On appointment to the Board or central function, an evaluation of the skills, reputation and potential conflicts of interest of the individual will be completed and recorded in the minutes of the Board meeting.

Annually, the skills and reputation of the Board and central functions is evaluated to ensure continued adherence to the fit and proper requirements. The process undertaken in 2019 was as follows:

All individuals are asked to rate their knowledge and experience in the areas of insurance, reinsurance and financial markets, strategy and business models of the Company, governance systems, financial and actuarial analysis and legislation and regulations applicable to the Company. In addition, individuals are asked to provide information on their involvement in economic crimes and disciplinary cases by Finansinspektionen.

The assessments are collated by a nominated member of the Board, who will assess whether a good working knowledge in each area is maintained (either from within each central function of from the Board itself). The results of this will be communicated to the Board. Any involvement in economic crimes and disciplinary cases by Finansinspektionen identified through the fit and proper assessment process will be communicated to the Board.

The fit and proper assessment was undertaken during the reporting period. The central functions, and the Board, collectively met the required standard of maintaining a good working knowledge in each knowledge area, and individually fulfilled the proper requirements.

Should a situation occur outside of the annual fit and proper assessment process that gives rise to a re-assessment of an individual or central function holder, the Board will be notified and the fitness and probity of the individual re-assessed immediately.

In addition to the above, the Board program includes an annual attestation to the Group Code of Business Conduct and an annual declaration of conflicts of interest.

Note that in 2020 the process for assessing individual's fit requirements has moved from a selfassessment to an independent assessment by the Chairman. In addition, different requirements have been introduced for each of the central functions and the Board, to reflect the specific areas of expertise required.

3.3.RISK MANAGEMENT

3.3.1. DESCRIPTION OF THE RISK MANAGEMENT SYSTEM

The overriding goal of the Company's risk management strategy is to control and achieve, to the greatest extent possible, a reduction in the Company's risk exposure as a means of minimising the impact of undesired and/or unexpected events. The purpose of this is to increase the likelihood of achieving the Company's strategic objectives.

The risk appetite establishes the target amount of risk that the Company is prepared to accept in order to achieve its strategic objectives. Risk appetite balances a cautious management of the operations while achieving shareholder expectations. The primary measure of the Company's aggregate risk appetite is the solvency ratio and the tolerances of this are determined by the Board. The Board also determines risk metrics and tolerances for each risk category that it is exposed to, namely underwriting and reserving risk, reinsurance risk, investment and asset liability management risk and operational risk.

The Board has ultimate responsibility for ensuring that it manages and controls its risk satisfactorily and in order to do this, the Board has appointed a Risk Management Committee, headed up by the risk controller, which is responsible for the management and control of the risks faced by the Company.

The Company governance framework reflects the 'three lines of defense' approach to risk management, which involves risk owners having responsibility for managing risks, the Risk Management Committee identifying the risks and providing risk management tools and policies, and Internal Audit performing independent reviews.

First Line of Defense: Operations

All central persons involved in the Company's operations assist with identifying risks, creating appropriate responses to risks and maintaining risks within the risk appetite and tolerances determined by the Board. Each risk is the responsibility of a risk owner, who is someone within the operations of the Company who oversees and manages the risk and updates the Risk Management Committee where necessary.

Second Line of Defense: Risk Management Committee

The Risk Management Committee is responsible for maintaining the Company's risk register. The risk register identifies all the risks of the business and ensures that control mechanisms are

in place to mitigate, transfer or eliminate each risk as appropriate. The Risk Management Committee must ensure that it has an awareness of developments within the business such that the impact that these may have on current risks, or the identification of new risks, can be reflected within the risk register.

All the risks identified within the risk register are assessed and given a risk exposure level rated according to their likelihood of occurrence and the severity of their impact should they occur. The mechanisms in place with the Company to control and monitor the risks and mitigate their impact are documented and a further risk score is given to each risk which considers the effectiveness of the control mechanisms.

The Risk Management Committee is responsible for verifying that measures identified as control mechanisms are current and continue to mitigate the risk.

The Risk Management Committee will convene three times a year at a minimum and report to the Board regularly. The Risk Management Committee will provide the Board with a written report annually.

Third Line of Defense: Internal Audit

The Internal Audit function coordinates risk-based audits to evaluate the adequacy and effectiveness of internal controls, which form part of the risk management framework.

The Internal Audit function has full, free and unrestricted access to all areas of the Company and reports to the Board.

3.3.2. DESCRIPTION OF HOW THE RISK MANAGEMENT FUNCTION IS INTEGRATED INTO THE COMPANY STRUCTURE AND DECISION MAKING PROCESS

The Company has a strong risk management culture set by the Board of the Company, and this culture is disseminated through the business of the Company through the business strategy and the various processes and controls which focus on risk exposure.

As outlined above, all key persons involved in the Company assist in the identification of the risk exposures of the Company, and responsibilities are set for managing the risks to appropriate personnel across various facets of the Company. There is open communication encouraged between risk owners and the Risk Management Committee.

Where the Risk Management Committee identifies concerns, or recommendations for alternative mitigations, the risk owners are informed and discussions between the Risk Management Committee and operations ensure that the issue is addressed. The Risk Management Committee will monitor progress of actions undertaken. The risk committee

reports to the Board at each Board meeting and can escalate issues to the Board outside of these meetings at any time.

All material business transactions are assessed for potential risk exposures. New business opportunities are pursued by the Company only when the risk exposures identified are perceived to be acceptable or able to be mitigated against, and considered proportionate to the size of the business opportunity.

3.4.OWN RISK SOLVENCY ASSESSMENT (ORSA)

3.4.1. DESCRIPTION OF THE ORSA PROCESS AND HOW THE ORSA IS INTEGRATED INTO THE ORGANISATION STRUCTURE AND DECISION MAKING PROCESS

The main purpose of the ORSA process is to define solvency requirements and determine the Company's risk appetite. In addition, the ORSA will identify and evaluate relevant controls and risk mitigating activities. Any potential deficit in solvency identified by the ORSA must be addressed with a specific plan and the Board should decide the actions to be taken.

The ORSA process should be undertaken annually at a minimum, but will be updated if any of the following occurs:

- The risk level exceeds the accepted risk appetite
- There are changes in the underlying assumptions for risk levels/limits
- New insurance classes are introduced or there are major extensions to existing programs
- The risk profile of the Company changes, either because of internal or external changes to the business environment
- A new business strategy is adopted.

The process for completing the ORSA is summarized in the following five sections:

1. Identify, measure and control risks

All major risks that may threaten Company solvency are identified. The Company has developed methods for evaluating risks exposing the Company.

2. Define risk grading

Appropriate risk grading methods are maintained. The Risk Management Committee monitors and measures risk appetite and implements warning systems for when risks are changing and reaching upper limits.

3. Stress testing

Stress tests and scenario analysis are used to define future solvency requirements under certain negative and unexpected situations. Scenarios putting the Company in insolvency (reverse stress tests) may be used for determining in situations which deem the Company insolvent.

4. Financial plan for stress test

The Solvency Capital Requirement ("SCR") and Minimum Capital Requirement ("MCR") and levels of solvency are calculated for each year of the business plan.

5. Potential solvency requirements

The Risk Control function identifies potential actions for minimizing circumstances of stress tests.

The results of the ORSA provides stakeholders with crucial information enable critical business decisions to be taken. It provides guidance for the Board of potential risk exposures, solvency requirements and capital planning. The financial projections produced are intended to ensure that the Company is aware of the potential development of its risk profile and capital requirements in various scenarios. Because of this, the results of the ORSA will be used to influence, at least, product development, capital management and Company strategy and allow the Board to determine the capital requirements and set the risk appetite of the Company.

Once the process and results of the ORSA have been signed off by the Board, the results and conclusions regarding the ORSA are communicated to all functions for whom the information is relevant to ensure that any necessary follow up action will be taken. Furthermore, where the ORSA has influenced the business strategy and risk appetite of the Company, central functions are informed in order to ensure that the Company operates within these objectives.

3.4.2. REVIEW CYCLE OF ORSA

The ORSA process is undertaken and presented to the Board for approval annually at a minimum. Prior to presenting to the Board, the ORSA will be reviewed and approved by the Managing Director. It will be updated outside this annual cycle if there are any material changes to the risk profile or strategic direction of the Company.

3.4.3. HOW SOLVENCY NEEDS HAVE BEEN DETERMINED GIVEN THE RISK PROFILE AND HOW CAPITAL MANAGEMENT ACTIVITES AND RISK MANAGEMENT SYSTEMS INTERACT

The ORSA is the Company's own perspective of the capital resources necessary to achieve business strategies and remain solvent given the Company's risk profile. The ORSA identifies and measures all material risks, includes results of stress and scenario testing on business plans and capital resources, and identifies contingent sources of capital support where necessary.

There are no risk exposures identified in the risk profile of the Company that are not quantified within the ORSA calculation.

3.5. INTERNAL CONTROLS AND COMPLIANCE

3.5.1. DESCRIPTION OF THE INTERNAL CONTROL SYSTEM

The Board is responsible for the establishment of the internal control system under the appropriate categories: business risks and operational risks. The internal control system is designed to mitigate key risks facing the Company within these two categories.

To address business risks, the Company has created and maintains key policies and procedures surrounding risk management and its internal controls framework that identify operating and oversight responsibilities for identifying and reporting material deficiencies and fraud. The policies and procedures also identify key internal controls that establish sound accounting and financial reporting procedures. The Company has implemented internal controls to ensure that its underwriting, claims processing, financial reporting and information technology systems and applications mitigate fraud, comply with regulatory requirements and meet the needs of its clients. Primary responsibility for day-to-day oversight of the internal controls framework lies with the operations team and control owners. Responsibility and accountability are promoted throughout the Company's activities by ensuring that all controls are assigned to an individual who is aware of their role.

To address operational risk, the Company has an operational risk policy included in the Management and Control of Risk Policy that seeks to address how operational risks are managed and controlled. In addition, the Company is subject to adhering to a number of policies established at a Maiden group level. Additional corporate policies that address operational risks include the Maiden Information Governance Policies, Code of Business Conduct and Ethics, Maiden Global Sanctions Program, Maiden Global Fraud Prevention and Detection Policy, Ethics Hotline, IT Policies, HR Policies, Data Protection Policy and procedures, Outsourcing Policy, and controls over financial reporting. Note that in March 2020, the Board approved an Anti-Corruption and Anti-Bribery Policy that the Company must comply with.

It is recognised that the Company outsources its administrative and operational activities to a number of parties and the Board is required to review and assess these arrangements in accordance with the Company's Outsourcing Policy.

3.5.2. DESCRIPTION OF THE COMPLIANCE FUNCTION

The Board of the Company has the ultimate responsibility for the monitoring of compliance with laws, ordinances and internal regulations and every Board member shall be aware of and observe all external and internal regulations.

To help achieve this aim the Board has established a Compliance Function to supplement not supplant the responsibilities of the Board to ensure compliance with legislation and applicable requirements. The Compliance Function is responsible for:

- assisting the Board with ensuring ongoing compliance with legislation and applicable requirements
- enhancing the Company's awareness of compliance matters
- identifying the areas of possible non-compliance within the Company and understanding the consequences of non-compliance
- informing the Board of directors at Board meetings about such risks
- ensuring that the Board is kept informed of any amendment to the applicable regulations, legislation and guidelines or the addition of any new requirements and the potential impact on the Company
- providing a reasonable assessment of the effectiveness and consistency of the internal processes used to control the compliance of the Company's operations and protect its reputation through recommendations, supervision and independent controls, and
- informing the Board of directors and relevant personnel of new or changed guidelines.

The Board and the Compliance Function will agree an annual compliance plan, which will detail a monitoring program on the key internal controls to ensure that they are operating effectively and to document the tests undertaken and the results obtained.

The Compliance Function reports at least annually to the Board.

3.6.INTERNAL AUDIT

3.6.1. DESCRIPTION OF THE INTERNAL AUDIT FUNCTION

The Internal Audit function provides an independent assessment of the adequacy of, and compliance with, the Company's established policies, procedures and risk management framework.

To achieve this, the Internal Audit function:

- establishes, implements and maintains an audit plan setting out the audit work to be undertaken in the upcoming years, taking into account all activities and the complete system of governance of the Company;
- takes a risk-based approach in deciding its priorities;

- reports the audit plan to the Board;
- issues recommendations based on the audit work undertaken
- verifies compliance with the decisions taken by the Board in relation to the Internal Audit recommendations.

The Internal Audit function has full, free and unrestricted access to all activities, records (in both paper and electronic format), property and personnel necessary to accomplish the stated purpose. Documents and information given to the Internal Audit function are handled in the same prudent manner as by those employees normally accountable for them, with stringent regard for safekeeping and confidentiality.

The Internal Audit review and appraisal process does not in any way relieve other persons of the responsibilities assigned to them. Responsibility for complying with policies and procedures as well as correcting deficiencies rests with the respective employees and management.

The Internal Audit function presents in person a written report to the Board no less frequently than annually.

3.6.2. HOW THE INTERNAL AUDIT FUNCTION REMAINS INDEPENDENT AND OBJECTIVE

To permit the rendering of impartial and unbiased judgment essential to the proper conduct of audits, the Internal Audit function is independent of the activities it audits. It does not have direct responsibility for, nor authority over, any of the activities reviewed and does not engage in activities which would normally be reviewed by external auditors.

The Internal Audit function reports directly to the Board. This organizational structure is designed to allow Internal Audit to be independent of all other functions within the Company.

3.7.ACTUARIAL FUNCTION

The Company's Actuarial Function is responsible for:

- calculating the technical provisions in conjunction with the Company
- reviewing the technical reserves and determining their sufficiency
- drawing conclusions on the appropriateness, accuracy and completeness of the data underlying the calculations
- expressing an opinion on the overall underwriting policy and on the reinsurance arrangements
- contributing to the risk management system.

The Actuarial Function reports directly to the Board and submits a written report to the Board no less frequently than annually.

3.8.OUTSOURCING

3.8.1. DESCRIPTION OF THE OUTSOURCING POLICY AND INFORMATION ON ANY CRITICAL FUNCTIONS THAT HAVE BEEN OUTSOURCED, INCLUDING THE JURISDICTION IN WHICH THE SERVICE PROVIDERS ARE LOCATED

The objective of the outsourcing policy is that all material outsourcing arrangements must allow the Company to:

- maintain understanding and control of all aspects of the outsourced function, avoiding additional undue operational risk;
- allow respective regulators to monitor the Company's compliance with jurisdictional laws and regulations;
- demonstrate the ability to measure a service provider's performance; and
- ensure that a service provider has sufficient disaster recovery functions, such that the Company's audit obligations, stability and integrity, cannot be affected by failures of the service provider.

The following is a list of criteria that must be complied with for all new outsourcing agreements and existing material outsourcing agreements:

- 1. The service provider has the capacity and resources to perform the outsourced functions in a reliable, correct and punctual manner;
- No conflicts of interest exist that may affect the provision of the outsourced service. Should the service provider be a related party, a referral to the Maiden group Audit Committee is required to approve the terms;
- 3. The existence of a formal outsourcing agreement between the Company and the service provider, specifically covering the rights and obligations of both the Company and the service provider; and
- 4. Provision that local data protection law is complied with under the terms of the outsourcing agreement. Specifically, this should govern information exchange between the Company and service provider.

In addition to standard contract provisions, the contract for outsourcing agreements should include the following:

- 1. A clear description of the receivables, timelines, deliverables, and legal responsibilities of the service provider under the agreement, detailing the responsibilities accepted by the service provider and those retained by the Company;
- 2. The requirement of the service provider to comply with all applicable laws and any other guidelines designated by the Company;

- 3. Provision for monitoring and oversight of the service provider so that any necessary corrective measure can be taken. This would include:
 - a. access to books, records and information relevant to the outsourced activity; and
 - b. right to conduct audits on the service provider whether by the Company's internal or external auditors, or by external specialists appointed by the Company.

The Company recognises that it remains fully responsible for all outsourced functions and must have procedures and the necessary expertise to monitor and control the outsourced arrangements.

The Board of the Company may delegate the appointment of an outsourced partner to management but the initiation of an outsourcing arrangement must be reported to the Board. Where necessary, Finansinspektionen will be notified of a change in the outsourcing provider of a central function.

Function	Provider	Jurisdiction
Actuarial	Nordic Actuary	Sweden
Compliance	Marsh Management Services, Sweden AB	Sweden
Internal Audit	Maiden Holdings Ltd.	Bermuda
Risk Management	Maiden Global Holdings Ltd.	UK

The Company has the following outsourcing arrangements for critical functions:

3.9. AN ASSESSMENT OF THE ADEQUACY OF THE SYSTEM OF GOVERNANCE TO THE NATURE, SCALE AND COMPLEXITY OF THE RISKS INHERENT IN THE BUSINESS

Regular review of capital requirements confirm the adequacy of capital held by the Company, and high rated risks are frequently reviewed in detail by the Risk Management Committee and presented to the Board at Board meetings.

The Board considers the system of governance in place within the Company to be appropriate for the scale and complexity of the risks inherent in the Company. The system of governance is subject to regular internal review, an annual review and update of all policies and if there are changes to the underlying risk profile of the Company, the Board will consider whether changes to the system of governance are appropriate and necessary.

3.10. OTHER MATERIAL INFORMATION REGARDING THE SYSTEM OF GOVENANCE

There is no other material information regarding the Company's system of governance.

4. Risk Profile

4.1.RISK PROFILE BY RISK CATEGORY

The Company's risk management discipline focuses on both quantitative and qualitative elements as the means to achieve targeted returns through a balanced analysis and assessment of risk. The quantitative aspect of our risk management practice focuses on understanding and controlling a broad array of risk parameters in order to achieve desired returns. The qualitative aspect of our risk management practice focuses on identifying and assessing risks, and taking the necessary steps to reduce or mitigate unintended risks, or those risks that could threaten the achievement of our business objectives. The Company's risk register documents the assessment of its risk exposures.

The SCR calculated as at 31/12/2019 distributed the required capital across the risk categories as follows:

Risk Category	Proportion of Capital Required
Underwriting	67%
Market & Liquidity	22%
Credit	4%
Operational	7%

Underwriting and market risk are the greatest risks that the Company is exposed to.

4.1.1. UNDERWRITING RISK

While the overwhelming majority of the Company's underwriting portfolio has low volatility, material deviation of performance from expected is a key risk. Specific underwriting risks that could unfavorably affect performance and erode capital are:

<u>Inaccurate Pricing</u>. Underwriting performance could be affected by inaccurate pricing and underwriting of risks due to the use of erroneous or incomplete information, data misinterpretation, inaccurate assumptions, or poor or biased judgment.

<u>Concentration/Diversification of Business.</u> A significant portion of revenue derived from one source or a large presence in a certain market could present concentration risk. The loss of a relationship without replacement would meaningfully reduce its revenue and would require expenses to be spread over the remaining volume of business. With a large presence in a certain market, changes in the jurisdictional, regulatory, or economic environment could impact results.

<u>Reserving</u>. The reserving process has been built to deliver the most accurate estimate possible based on the information available at the time. Reporting lags inherent in insurance claims, future trends and unanticipated events cause a range of uncertainty around where ultimate loss will land when all claims are closed and settled.

Mitigating actions in place:

<u>Pricing Process</u>: Where possible, the Company prices products at an individual cover level and uses a ground up approach to ensure the most appropriate assumptions for each product and cover are used.

<u>Underwriting Performance Monitoring</u>: Underwriting performance of products is frequently monitored and where adverse performance is experienced, action is taken either to pricing or policy wording to attempt to mitigate a continuation of the trend. Material variations in the losses incurred or claims reserved are investigated and results of this are used to improve the reserving process going forward.

Loss Reserve Adequacy: Annually the methodology used for setting loss reserves on a quarterly basis is reviewed internally and by the Actuarial Function. Part of this analysis includes an assessment on the adequacy of the reserves set and whether the corresponding methodology used was appropriate.

<u>*Reinsurance:*</u> Where appropriate, the Company considers the use of reinsurance arrangements to reduce exposure to specific lines of business.

<u>Diversification</u>: Strategically the Company is focusing on diversifying the product portfolio in terms of both product and source.

<u>Company policies</u>: The Board has approved a number of policies to assist in mitigating against underwriting risks. Specific policies that address these risks are the Technical Guidelines including Technical Calculations, Underwriting Guidelines, ORSA policy, Management and Control of Risk Policy and Business Authority Approval Process.

The Board has defined the risk tolerance for underwriting risk as follows:

Description	Metric	Limits	Tolerance per Limit
Management's right to	Maximum individual	€250k	Any exceptions to be
assume risk on behalf	risk in relation to		decided on a case by
of the Company	available capital ^{*1}		case basis by the Board
			of directors

*1 During 2019, this exposure was defined per individual risk and meant maximum insurance benefit payable to a beneficiary for one occurrence under the insurance policy for one line of insurance, e.g. how much the Company might pay under the insurance in the event of a major loss which is set in proportion to the available capital, which comprises own funds and the taxed portion of untaxed reserves. Exposure is net of reinsurance. On March 24th, 2020, this was updated to refer to the exposure per individual risk, meaning the total possible benefit payable under the insurance policy, potentially across multiple claims.

4.1.2. MARKET RISK

The Company investment policy is an important component of its overall business model and is designed to preserve capital, provide significant liquidity, and produce sufficient investment income to sustain and grow net income while supporting our policyholder's needs. Specific market risks that could unfavorably affect performance and erode capital are:

<u>Interest Rates</u>: Investments are interest rate-sensitive and the value of Company's portfolio may be adversely affected by increases in interest rates. Interest rates are highly sensitive to many factors, including governmental monetary policies, domestic and international economic and political conditions, and other factors beyond the Company's control.

Foreign Currency: The Company has exposure to foreign currencies both in investments and within the insurance portfolio. This presents a risk across the balance sheet.

Mitigating actions in place:

<u>Investment Policy</u>: The Investment Policy stipulates the investment instruments, duration, currency and credit quality that can be included within the investment portfolio. The parameters around these stipulations have been chosen to ensure that the investment portfolio correctly balances minimizing the risks outlined above while maximizing the return. Adherence to the parameters of the investment policy are monitored frequently.

<u>Company policies</u>: The Board has approved a number of policies to assist in mitigating against market risks. Specific policies that address these risks are the Investment and Asset-Liability Management Policy and the Coverage of Technical Provisions policy.

Description	Risk Appetite	Metrics and Limits	Tolerance per Limit
Investment Risk: Market Risk	Investment Type	Cash and cash equivalents, government bonds, fixed income products or inter company loans.	Any exceptions to be decided on a case by case basis by the Board of directors.
	Credit Rating	BBB or above	Any exceptions to be decided on a case by case basis by the Board of directors.
	Concentration of credit rating	Maximum 40% of portfolio, including cash and cash equivalents, held in	Any deviations to be reported to the Board of directors.

The Board has defined the risk tolerance for market risk as follows:

Description	Risk Appetite	Metrics and Limits	Tolerance per Limit
		securities rated BBB/Baa	
Investment Risk: Matching Risk	Covering of technical provisions	Covered by assets corresponding to at least 110% of the technical provisions.	The Board shall be notified when the Company's coverage reaches 120%.
Investment Risk: Concentration Risk	ORSA Capital	Maintain solvency capital above 150%	Tolerances per risk appetite statement

4.1.3. CREDIT RISK

As a result of relationships with counterparties, the Company is exposed to credit risk through:

<u>Investment Portfolio</u>: The Company bears the risk of ratings downgrades of securities in its investment portfolio. Further, for any fixed income portfolio, impairment or default of individual securities is always a risk.

<u>Receivables</u>: The Company bears the risk of collecting of premium payments.

<u>*Reinsurance Recoverables:*</u> Where reinsurance is entered into to mitigate against underwriting risks, such arrangements expose the Company to additional counterparty credit risk.

<u>Financial Institutions</u>: The Company holds the appropriate level of cash required to service forecast cashflows.

Mitigating actions in place:

<u>Aged Debtors</u>: The Company continually monitors and manages debtors and actively pursues overdue accounts.

<u>Credit Risk</u>: The majority of debtors are third party administrators ("TPA") appointed to manage the premium collection from policyholders on behalf of the Company. Prior to appointment, all TPAs undergo a due diligence review to ensure that their financial stability is an appropriate risk for the Company to undertake as a debtor.

<u>Reinsurance Recoverables</u>: To counter the credit risk on the reinsurance arrangements, the Company will assess the credit rating of the reinsurance entity and require assurance of funds

where necessary. A letter of credit or excess of loss program may be put in place for additional security.

<u>Cashflow forecasting</u>: Regular cash flow forecasting ensures that excessive amounts of cash are not held.

<u>Company policies</u>: The Board has approved a number of policies to assist in mitigating against credit risks. Specific policies that address these risks are the Investment and Asset-Liability Management policy, Underwriting Guidelines and the Outsourcing Policy.

The Board has defined the risk tolerance for reinsurance risk as follows:

Description	Metric	Limit	Tolerance per Limit
Management's right to place reinsurance on behalf of the Company	External reinsurance entity S&P rating	S&P rating AA- or above or suitable security (funds withheld or letter of credit)	Any exceptions to be decided on a case by case basis by the Board of directors
	Group company reinsurance	AM Best rating B or above	Any exceptions to be decided on a case by case basis by the Board of directors

4.1.4. LIQUIDITY RISK

The inherent nature of insurance claims are such that unanticipated significant claims activity under the insurance contracts, outside the Company's historical experience, could impact liquidity at any time.

Mitigating actions in place:

Investment Criteria: A portfolio of highly liquid fixed income securities is maintained.

<u>Financial Monitoring and Forecasting</u>: Regular cash flow forecasting ensures that there is sufficient liquidity to meet upcoming obligations without liquidizing investments at short notice and potentially not maximizing the return on investment.

<u>Company policies</u>: The Board has approved a number of policies to assist in mitigating against liquidity risks. Specifically the Investment and Asset-Liability Matching policy addresses these risks.

The Board has defined the risk tolerance for liquidity risk as follows:

Description	Metrics	Limits	Tolerance per Limit
Investment Risk: Liquidity Risk	Investment Duration	Maximum ten years.	Any exceptions to be decided on a case by case basis by the Board of directors.
	Anticipated liquidity	All fixed income products shall be capable of being converted to cash within ten days.	Any exceptions to be decided on a case by case basis by the Board of directors.

4.1.5. OPERATIONAL RISK

Operational risk includes the risk of loss from inadequate or failed internal processes, people, systems and/or external events. Operational risk also includes legal risks. These types of operational failures could negatively impact the Company's reputation with customers, clients, shareholders, and regulators.

The Company is exposed to operational risk through:

<u>Business Process Risks</u>: The risk of data entry and data processing errors arising from application design misspecifications. Included in this category is the risk that models used in the business have errors embedded within, are incorrectly used, are changed without approval or become unfit for use.

<u>Business Continuity Risks</u>: This risks that threaten or disrupt continuous operations. This comprises business interruption that impacts the ability to access facilities or IT systems.

<u>*Compliance Risks:*</u> The risk that legal and regulatory breaches that could cause financial or reputational damage.

<u>Cyber/Information Systems Risks</u>: The risk of unauthorized access to systems and data, data loss, utility disruptions, software and hardware failures, and inability to access information systems.

<u>Fraud Risks</u>: Fraud risk includes intentional misconduct or unauthorized activities such as misappropriation of assets, information theft, forgery, and fraudulent claims.

<u>*Outsourcing Risks*</u>: This is the risk that outsourcing partners are incapable to continue to provide the necessary services.

<u>Business Risk</u>: This is the risk that the Company's underlying business becomes unsustainable due to a change in the regulatory environment or profitability.

Mitigating actions in place:

<u>Company Policies and Procedures:</u> There are a number of policies and procedures in place throughout the organization that mitigate operating risk. These include the following: Maiden Information Governance Policies, Code of Business Conduct and Ethics, Maiden Global Sanctions Program, Maiden Global Fraud Prevention and Detection Policy, Ethics Hotline, IT Policies, HR Policies, Data Protection Policy and procedures, Outsourcing Policy, and controls over financial reporting.

<u>Compliance Global Monitoring and Reporting Program</u>: In order to mitigate the risk of financial or reputational damage, the Compliance Function is responsible for the prevention, detection and remediation of compliance failures and risks.

The Board has defined the risk tolerance for operational risk as follows:

Description	Metrics	Metrics and Limits	Tolerance per Limit
Management's authority to undertake operational risk on behalf of the Company	Net risk exposure rating on risk register	High or very high	All operational risks rated high or very high to be reported to Board

4.1.6. OTHER MATERIAL RISKS

There are no other material risks within the Company.

4.2.RISK EXPOSURE, INCLUDING EXPOSURE ARISING FROM OFF BALANCE SHEET POSITIONS AND THE TRANSFER OF RISK TO SPECIAL PURPOSE VEHICLES

The Company has no off balance sheet positions or Special Purpose Vehicles.

4.2.1. MEASURES USED TO ASSESS RISKS AN	ND ANY MATERIAL CHANGES
---	-------------------------

Risk Category	Risk	Measures Used to Assess Risk
Underwriting	Inaccurate Pricing	Underwriting performanceAnalysis of claims
		 Assessment of priced assumptions
Underwriting	Concentration/Diversification	Proportion of business by line of
	of Business	business and geography
Underwriting	Reserving	Loss ratio performance
		 Movements in loss reserves
		 Adequacy of technical provisions
Market	Interest Rates	 Investment performance
Market	Foreign Currency	Assets and liabilities by currency

Risk Category	Risk	Measures Used to Assess Risk
Credit	Investment Portfolio	Adherence to Investment criteria
		stipulated in Investment Guidelines
Credit	Receivables	Aged debtors
		Credit worthiness of debtors
Credit	Reinsurance Recoverables	Credit worthiness of reinsurer
		 Adherence to payment terms
Credit	Financial Institutions	Credit rating
Liquidity	Unanticipated cash required	Cashflow forecasting
Operational		Service Level monitoring of TPAs
		Annual TPA review
All	All	Capital required and solvency margin

There have been no material changes to the measures used to assess risk exposures.

4.2.2. DESCRIPTION OF THE MATERIAL RISKS AND ANY MATERIAL CHANGES

The risks that are rated high within the Company risk register are as follows:

- Business Development Risk: The risk that the new business that the Company underwrites does not perform as anticipated and profitability is lower than projected.
- Concentration Risk: The risk that the Company must deliver a portfolio of new business suitably diversified by client, geography and product. The Company has a strategic goal to diversify the business and has made significant progress on this during 2018.
- Data Risk: The risk that data received from Third Party Administrators ("TPAs") relating to policies or claims is of poor quality. Obligations for data provision are included in contracts with TPAs and data received is monitored regularly for quality and accuracy.
- General Data Protection Regulation ("GDPR") Risk: The risk that GDPR regulations are breached. GDPR requirements are monitored at a program level, are included in product launch requirements and are regularly monitored to ensure continued compliance.

To counter the risks above, the Company is pursuing business opportunities from a range of sources, and all new business opportunities will undergo a rigorous analysis, including stress testing, to ensure robust pricing.

There were no material changes to the risks that the Company is exposed to during the year.

4.2.3. DESCRIPTION OF HOW ASSETS HAVE BEEN INVESTED IN ACCORDANCE WITH THE 'PRUDENT PERSONS PRINCIPLE'

The prudent person principle states the Company only assumes investment risks that it can properly identify, measure, monitor and control, taking into consideration the overall solvency needs of the Company.

The investment of funds by the Company is designed to ensure safety of principal while generating current income. Accordingly, funds are invested in liquid, investment-grade fixed income securities, for which an active market exists and values are determined by a third party. The investment policy is focused on diversification of risk and capital preservation and sets tolerances for investing in high grade marketable fixed income securities, cash and cash equivalents. In order to limit exposure to unexpected interest rate increases which would reduce the value of our fixed income securities and reduce our shareholders' equity, the Company's policy is to maintain the duration of our fixed maturity investment portfolio combined with our cash and cash equivalents within a reasonable range of the duration of our loss reserves.

The Board has established an Investment and Asset-Liability Management Policy and the Investment Committee oversees that this policy is followed.

4.3. MATERIAL RISK CONCENTRATIONS

A material risk concentration refers to an exposure with the potential to produce losses large enough to threaten a company's ability to remain solvent (or maintain its core operations).

The Company manages concentration of credit risk in the investment portfolio through issuer and credit rating limitations. The Company believes it bears minimal credit risk on its cash on deposit. As a result, the Company does not consider itself to be exposed to any significant credit concentration risk on its investments.

The Company has exposure to credit risk on premiums due from third party partners. This risk is spread across a number of different third parties. Any third party who holds money on behalf of the Company is evaluated for their financial security prior to holding Company money, credit terms are strictly monitored and debts pursued where overdue. As a result, the Company does not consider itself to be exposed to any significant risk concentration on amounts owed.

4.4.TECHNIQUES USED FOR MITIGATING RISKS AND THE PROCESS FOR MONITORING THE CONTINUED EFFECTIVENESS OF THESE RISK MITIGATION TECHNIQUES

The Company currently has no reinsurance arrangements in place however would consider these as a risk mitigation technique if necessary. The effectiveness of these arrangements would be assessed through the financial security of the reinsurance entity, the adherence to payment terms and the capital required on the specific programs as calculated through the ORSA.

The benefits of ceding risks include reducing exposure on individual risks and/or enhancing our capital position. Reinsurance ceded does not relieve the Company of its obligations to the policyholders. The Company remains liable to the extent that any reinsurance company fails to meet its obligations. In the event that one or more of the reinsurers are unable to meet their obligations under these reinsurance agreements, the Company would not realize the full value of the reinsurance recoverable balances.

4.5.LIQUIDITY RISK: THE TOTAL AMOUNT OF EXPECTED PROFIT INCLUDED IN FUTURE PREMIUMS

The calculation of the expected profit included in future premiums has been carried out separately for the homogeneous risk groups used in the calculation of the technical provisions.

There is no unearned premium and therefore the expected profit included in the unearned premiums, net of reinsurance, as calculated for 2018 is 0 EUR.

4.6.RISK SENSITIVITY: METHODS USED, ASSUMPTIONS MADE AND THE RESULTS OF STRESS TESTING FOR MATERIAL RISKS AND EVENTS

Through the ORSA process, the Company performs stress testing and sensitivity analysis on current and projected capital.

Stress Testing Scenario 1: Investment qualities are downgraded.

The Company's forecast capital can sustain a downgrade by one step in year one however as the investments are downgraded a further step in years two and three, the Company's solvency margin reduces below the target solvency level.

The stress tested scenario assumes that no mitigating actions are taken following the initial downgrade in year one. In reality, as the first downgrade occurs, the Company would consider various actions in order to reduce the likelihood that the solvency would fall to the extent forecast in two and three.

Stress Testing Scenario 2: Material increase in loss costs.

The Company's forecast capital can sustain the increase in losses in year one however as this increased level of losses continues into year two, the Company's solvency margin reduces below the target solvency margin.

The stress tested scenario assumes that no mitigating actions are taken to attempt to reduce or remove the increased losses. The Company frequently reviews financial performance at an insurance program level. Due to the nature of the Company's claims, the claims reporting lag is anticipated to be months and with regular performance reviews, a level of losses materially above that that was priced, would be recognized by the end of year one. The increased level of losses would be recognized as unsustainable and actions would be taken that would mitigate against the continuation of the increased level of losses and reduce the likelihood that the Company's solvency would fall to the extent forecast above.

In addition, the Company undertakes a reverse stress test to assess the extent of an insurance loss event that would need to occur to deplete the Company of its capital.

Based on the latest results, the Company believes that it has sufficient capital and liquidity.

More information can found on the ORSA process in section 3.4.

Note (August 2020): The ORSA undertaken in 2018 does not reflect the Miscellaneous Financial Loss classification that the Company's business is now classified as.

4.7. OTHER MATERIAL INFORMATION REGARDING RISK PROFILE

There is no other material information regarding the risk profile of the Company.

5. Solvency Valuation

5.1.ASSETS

5.1.1. SEPERATELY FOR EACH MATERIAL CLASS OF ASSETS, THE VALUE OF THE ASSETS, A DESCRIPTION OF THE BASES, METHODS AND MAIN ASSUMPTIONS USED FOR THE VALUATION FOR SOLVENCY PURPOSES

As at 31/12/2019 the Company held the following investments:

Corporate bonds	€5,493,354
Cash & Cash Equivalents	€3,842,386

All corporate bonds were rated at least A and were traded on an active market. The fair value of the bonds was determined as the market price.

The Company has classified the financial investments as financial instruments according to IAS 39 (International Accounting Standards). A financial asset or financial liability should be classified as a financial instrument if it meets following conditions:

- It is acquired or incurred principally for the purpose of selling or repurchasing it in the near term
- On initial recognition it is part of a portfolio of identified financial instruments that are managed together and for which there is evidence of a recent actual pattern of short-term profit-taking, or
- It is a derivative (except for a derivative that is a financial guarantee contract or a designated and effective hedging instrument).

5.1.2. DESCRIPTION OF MATERIAL DIFFERENCES, QUANTITATIVE AND QUALITATIVE, BETWEEN THE VALUATION BASES, ASSUMPTIONS AND METHODS USED FOR THE VALUATION FOR SOLVENCY PURPOSES AND THOSES USED FOR VALUATION IN THE FINANCIAL STATEMENTS

The total valuation difference between valuation bases, assumptions and methods used for the valuation for solvency purposes is displayed in section 5.2 below.

5.2.TECHNICAL PROVISIONS

5.2.1. VALUATION, VALUATION BASES, ASSUMPTIONS AND METHODS TO DERIVE THE VALUE OF TECHNICAL PROVISIONS FOR SOLVENCY PURPOSES

TECHNICAL PROVISIONS

Solvency II requires Technical Provisions to be segmented by Solvency II lines of business. The Company's segmentation of lines of business is dependent on International Financial Reporting Standards ("IFRS") reserving process that groups the risks using reserving classes. Reserving classes are further split by country and then allocated by currency. The reserves cash flows are discounted by applying risk-free yield curves by currency that are provided by the European Insurance and Occupational Pensions Authority ("EIOPA") to get Technical Provisions by reserving classes. Technical Provisions by reserving classes are then mapped to the Solvency II lines of business.

VALUATION BASIS, METHODS AND MAIN ASSUMPTIONS

The technical provisions are defined as the probability-weighted average of future cash flows, discounted to take into account the time value of money considering all possible future scenarios. The cash flow projection used in the calculation of the best estimate takes account of all the cash in-flows and out-flows required to settle the insurance and reinsurance obligations over their lifetime.

Technical provisions are grouped into the following key components:

- Gross claims provisions: Best Estimate of provisions that relate to the earned exposure.
- Gross premium provisions: Best Estimate of provisions that relate to the unearned exposure i.e. driven from unearned premium and policies which are bound but not yet incepted at the valuation date.
- Risk margin: Additional provision to bring the Best Estimates to the level required to transfer the obligations to a third party undertaking.

GROSS CLAIMS PROVISIONS

The IFRS IBNR reserves are calculated at an individual program level. Typically, the calculation is a function of recently earned premium volumes, expected lags in claims reporting, expected loss ratios and average claim payments. The calculation is specific to the individual program and is tailored to account for the specific characteristics of that program. IFRS best estimate of IBNR and case reserves are used as the starting point to estimate the gross claims provisions before the following adjustments are applied:

• Expenses

- Discounting
- Reinsurance recoveries (where necessary)

GROSS PREMIUM PROVISIONS

The Unearned Premium Reserve includes the unearned premium balance as at the valuation date and is used as the starting point to estimate gross best estimate premium provisions before the following adjustments are applied:

- Application of budget loss ratios to reduce the unearned premium reserve for claims liability
- Policies which are bound but not yet incepted at the valuation date
- Expenses
- Discounting
- Future premium (payables and receivables)
- Reinsurance recoveries

The Company currently has no Unearned Premium Reserve.

REINSURANCE RECOVERIES

The reinsurance recoveries are calculated separately for the claims provision and the premiums provision, with the ceded IFRS reserves and ceded unearned premium reserve respectively used as the starting point in the calculation.

The Company currently has no Reinsurance Recoveries.

RISK MARGIN

Methodology 3, prescribed by EIOPA, is used to project the future Solvency Capital Requirement ('SCR') relating to current obligations. Standard Formula SCR of Underwriting Risk, Counterparty Default Risk, Operational Risk and Catastrophic Risks are taken into account in Risk Margin calculation. The Cost of Capital used is 6% as required by EIOPA.

VALUE OF TECHNICAL PROVISIONS FOR EACH LINE OF BUSINESS (EUR)

Line of Business	Gross Best Estimate	Risk Margin	Total Gross Technical	Reinsurance Best Estimate
	LStimate		Provisions	Dest Estimate
Unemployment	1,312,455	316,262	1,628,717	-

5.2.2. THE LEVEL OF UNCERTAINTY ASSOCIATED WITH THE VALUE OF TECHNICAL PROVISIONS

The main contributors for uncertainty are:

- Uncertainty in cash flows. The payment of current and future claims is dependent on the cash flows projected by the Company
- Uncertainty in expenses. Actual expense may differ from the expected expense used in the calculations
- Uncertainty in assessing future claim amounts. Plan loss ratios are used to calculate the expected losses from unearned business in the premium provisions
- Uncertainty from model error. Model error occurs when the methodology used does not accurately reflect the development process for the line of business (i.e. misspecification of the model).

The level of uncertainty is mitigated against through the various risk management procedures in place. In particular, pricing and financial forecasting is stress tested to establish the level of variance that the Company can withstand. The level of uncertainty associated with the value of the technical provisions is within the risk appetite of the Company.

5.2.3. SEPERATELY FOR EACH MATERIAL LINE OF BUSINESS, A QUALITATIVE AND QUANTITATIVE EXPLANATION OF ANY MATERIAL DIFFERENCES BETWEEN THE BASES, METHODS AND MAIN ASSUMPTIONS USED FOR THE VALUATION FOR SOLVENCY PURPOSES AND THOSE USED FOR VALUATION IN ITS FINANCIAL STATEMENTS

Below are the material differences between the Solvency II balance sheet and the statutory balance sheet.

Technical provisions (amounts in EUR)

Items	Statutory	Solvency II	Difference
Technical provision/ Best estimates	-1,440,638	- 1,312,455	128,183
Risk Margin	0	-316,262	-316,262
Total	-1,440,638	-1,628,717	-188,079

Reinsurance share of technical provisions (amounts in EUR)

Items	Statutory	Solvency II	Difference
Technical provision/ Best estimates	-	-	-

The total difference between the valuation of the above assets and liabilities is -188,079 EUR.

Best estimate

The technical provisions are to be valued at the current amount that the Company would have to pay if they were to transfer their insurance obligations immediately to another insurance company. The best estimate shall correspond to the probability-weighted average of future cash-flows, taking account of the time value of money (expected present value of future cashflows), using the relevant risk-free interest rate term structure. The best estimate shall be calculated separately for the premium provision and for the provisions for claims outstanding for insurance obligations.

Risk margin

The risk margin is related to the amount that insurance and reinsurance undertakings would be expected to require in order to take over and meet the insurance obligations of the Company. The risk margin has been calculated by using one of the simplification methods described in the Technical Specifications. The simplified method (simplifications level 3 described in the document "Guidelines on the valuation of technical provisions", EIOPA-BoS-14/166, guideline 61) uses a proportional approach between future SCRs and best estimates of technical provisions for future years (TP.5.52).

5.2.4. MATCHING ADJUSTMENT

The matching adjustment is not applicable for the Company.

5.2.5. VOLATILITY ADJUSTMENT

The volatility adjustment is not applicable for the Company.

5.2.6. TRANSITIONAL RISK-FREE INTEREST RATE-TERM STRUCTURE

The transitional risk-free interest rate-term structure is not applicable for the Company.

5.2.7. TRANSITIONAL DEDUCTION

The transitional deduction is not applicable for the Company.

5.2.8. RECOVERABLES FROM REINSURANCE CONTRACTS AND SPECIAL PURPOSES VEHICLES

Reinsurance recoverables are expected to be valued on a basis consistent with the insurance obligations. Allowance shall be made for any reinstatement premiums that may be payable to reinsurers. Allowance shall be made for expected uncollectable amounts.

The Company has no reinsurance recoverables as of December 31, 2019.

5.2.9. MATERIAL CHANGES IN THE RELEVANT ASSUMPTIONS MADE IN THE CALCULATIONS OF TECHNICAL PROVISIONS COMPARED TO PRIOR PERIOD

There are no material changes in the assumptions made in the calculations of technical provisions compared to the prior period.

5.3.OTHER LIABILITIES

5.3.1. VALUATION, VALUATION BASES, ASSUMPTIONS AND METHODS TO DERIVE THE VALUE OF OTHER LIABILITIES FOR SOLVENCY PURPOSES

The Company has evaluated that all other assets and liabilities on the Company's balance sheet other than those outlined in section 5.2.3 are in compliance with the valuation principles stated in the Solvency II legislation.

5.3.2. SEPERATELY FOR EACH MATERIAL LINE OF BUSINESS, A QUALITATIVE AND QUANTITATIVE EXPLANATION OF ANY MATERIAL DIFFERENCES BETWEEN THE BASES, METHODS AND MAIN ASSUMPTIONS USED FOR THE VALUATION FOR SOLVENCY PURPOSES AND THOSE USED FOR VALUATION IN ITS FINANCIAL STATEMENTS

This is not applicable for the Company.

5.4. VERIFICATION OF EQUIVALENCE

Maiden LF is a subsidiary of Maiden Holdings, Ltd. ("Maiden" or the "Group"), which is regulated in Bermuda by the Bermuda Monetary Authority ("BMA") under the Bermuda Group Solvency Framework. The BMA requires the Group to monitor its Group solvency capital requirement under which the Group provides a solvency return in accordance with Group Solvency Self-Assessment Framework ("GSSA") including an assessment of the Group's Bermuda Solvency Capital Requirement ("BSCR").

The Bermuda Monetary Authority is recognized as being fully equivalent to regulatory standards applied in accordance with the requirements of the Solvency II Directive.

Note that effective March 16, 2020, Maiden Reinsurance, Ltd. completed its re-domestication to the State of Vermont in the U.S. The Vermont Department of Financial Regulation will now be the Group supervisor. The U.S. does not have SII equivalency however the U.S. and The E.U. have signed a covered agreement which agrees three areas of prudential insurance oversight: reinsurance, group supervision and the exchange insurance information between supervisors.

5.5. OTHER MATERIAL INFORMATION REGARDING THE VALUATION OF ASSETS AND LIABILITIES FOR SOLVENCY PURPOSES

There is no other material information regarding the valuation of assets and liabilities for solvency purposes.

6. Capital Management

6.1.OVERVIEW

6.1.1. CAPITAL MANAGEMENT POLICY: OBJECTIVES, POLICIES AND PROCESSES, INCLUDING INFORMATION ON THE TIME HORIZON USED FOR BUSINESS PLANNING AND ON ANY MATERIAL CHANGES OVER THE PERIOD

The Company's primary capital management objectives are to maintain a strong capital base to support the development of the business and to meet regulatory requirements at all time. The Company aims to continue to grow capital through profitable underwriting and operating results.

The Board sets a solvency capital target annually in line with the Company's risk appetite and seeks to maintain at least this level of solvency at all times. Capital adequacy is included within every financial report, which is presented to the Board at each Board meeting.

Annually the Company undertakes the completion of the ORSA to determine projected capital requirements including scenario testing, over a three year time horizon; more frequent reviews would be conducted if there are major changes contemplated in any capital driver.

There have been no material changes in the capital management policy.

6.1.2. AMOUNT AND QUALITY OF OWN FUNDS CATEGORIZED FOR EACH

TIER

	Total Own Funds	Tier 1	Tier 3
		(Reconciliation Reserve)	(Deferred Tax Asset)
31 st December 2019	7,585,680	7,585,680	0
31 st December 2018	5,228,069	5,139,002	89,067

6.1.3. ELIGIBLE OWN FUNDS CATEGORIZED BY TIERS TO COVER SCR

All own funds are tier 1 and tier 3 assets and are eligible to cover the SCR.

6.1.4. ELIGIBLE OWN FUNDS CATEGORIZED BY TIERS TO COVER MCR All own funds that are tier 1 assets are eligible to cover the MCR.

6.1.5. QUANTITATIVE AND QUALITIATIVE EXPLANATION OF ANY MATERIAL DIFFERENCES BETWEEN EQUITY IN FINANCIAL STATEMENTS AND THE EXCESS OF ASSETS OVER LIABILITIES AS CALCULATED FOR SOLVENCY PURPOSES

In compliance with the EU commissions delegated act 2015/35/EU article 314 and Guidelines on reporting and public disclosure (15/109) Guideline 39 on transitional information for the Solvency II framework, the Company hereby gives a qualitative explanation of the main differences between figures reported in the opening Solvency II valuation and those calculated according to the solvency regime previously in place.

The largest differences are found in the Best Estimate of technical provisions and the Risk margin. In addition, the revaluation of these creates deferred tax asset on the Company balance sheet.

6.1.6. TRANSITIONAL ARRANGEMENTS

There are no transitional arrangements.

6.1.7. ANCILLARY OWN FUNDS

There are no ancillary own funds.

6.1.8. DESCRIPTION OF ANY ITEM DEDUCTED FROM OWN FUNDS AND A BRIEF DESCRIPTION OF ANY SIGNIFICANT RESTRICTION AFFECTING THE AVAILABILITY AND TRANSFERABILITY OF OWN FUNDS

There are no items deducted from own funds and no significant restrictions affecting the availability and transferability of own funds.

6.2. REGULATORY CAPITAL REQUIREMENTS

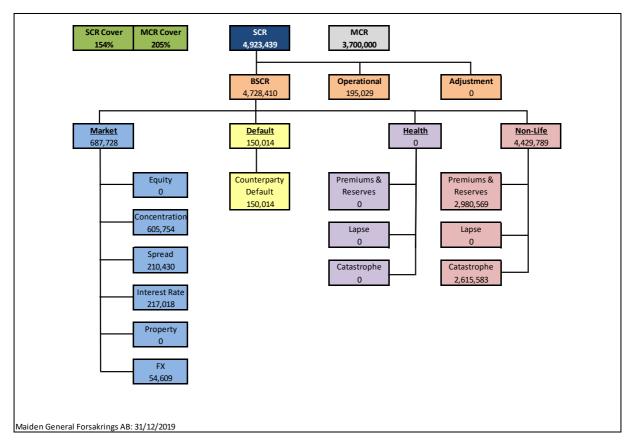
6.2.1. SCR AND MCR REQUIREMENTS AT THE END OF THE REPORTING PERIOD

Amount of the SCR and MCR at the end of the reporting period:

SCR	€4,923,439
MCR	€3,700,000

6.2.2. THE AMOUNT OF THE SCR SPLIT BY RISK MODULES

The SCR tree below presents the Company's SCR and MCR, separated by risk category, as at December 31st, 2019.



6.2.3. INFORMATION ON WHETHER SIMPLIFIED CALCULATIONS ARE USED AND FOR WHICH RISK MODULES AND SUB MODULES OF THE STANDARD FORMULA

The risk margin has been calculated by using one of the simplification methods described in the Technical Specifications. The simplified method (simplifications level 3) uses a proportional approach between future SCRs and best estimates of technical provisions for future years (TP.5.52).

6.2.4. INFORMATION ON WHETHER AND FOR WHICH PARAMETERS OF THE STANDARD FORMULA THE UNDERTAKING IS USING UNDERTAKING SPECIFIC PARAMETERS PURSUANT TO ARTICLE 107(7)

The Company is not using any specific parameters pursuant to article 107(7).

6.2.5. WHERE APPLICABLE, A STATEMENT THAT THE MEMBER STATE HAS MADE USE OF THE OPTION PROVIDED FOR IN THE THIRD SUBPARAGRAPH OF ARTICLE 51(2) OF DIRECTIVE 2009/138/EC

This is not applicable to the Company.

6.2.6. UNLESS 2(E)IS YES, THE IMPACT OF ANY UNDERTAKING SPECIFIC PARAMETERS THAT THE UNDERTAKING IS REQUIRED TO USE IN ACCORDANCE WITH ARTICLE 110 OF THAT DIRECTIVE AND THE AMOUNT OF ANY CAPITAL ADD-ON APPLIED TO THE SCR TOGETHER WITH CONCISE INFORMATION ON ITS JUSTIFICATION BY THE SUPERVISORY AUTHORITY

The Company is not using any specific parameters to calculate the SCR nor does the Company have any capital add-on applied to the SCR.

6.2.7. INFORMATION ON THE INPUTS USED TO CALCULATE THE MCR

The information that has been used for the MCR and SCR calculations is approved by the Board of the Company and the actuary function.

6.2.8. ANY MATERIAL CHANGES TO THE SCR AND MCR OVER THE REPORTING PERIOD AND THE REASONS FOR SUCH CHANGES

The SCR and MCR have fluctuated over the period as a result of the timing of new business commencing and the additional capital provided to support business development activity.

6.3. DURATION BASED EQUITY BASED RISK SUB MODULE

The Company is not utilizing the equity based sub module.

6.4. APPROVED INTERNAL CAPITAL MODEL

The Company is not using an approved internal capital model.

6.5. IDENTIFICATION OF ANY NON-COMPLIANCE WITH THE MCR OR THE SCR

There have been no periods of non-compliance with the MCR or SCR.

6.6.ANY OTHER MATERIAL INFORMATION

There is no other material information regarding the capital management of the Company.

S.02.01.01.01 Balance sheet

			Solvency II value	Statutory accounts value
			C0010	C0020
Assets	Goodwill	R0010		
A33613	Deferred acquisition costs	R0020		133 984
	Intangible assets	R0030		100 004
	Deferred tax assets	R0040	(12 727)	(81 649)
	Pension benefit surplus	R0050	(12121)	(01 040)
	Property, plant & equipment held for own use	R0060		
	Investments (other than assets held for index-linked and unit-linked	R0070	5 493 354	5 493 354
	contracts)	110070	0 100 001	0 000 001
	Property (other than for own use)	R0080		
	Holdings in related undertakings, including participations	R0090		
	Equities	R0100		
	Equities - listed	R0110		
	Equities - unlisted	R0120		
	Bonds	R0130	5 493 354	5 493 354
	Government Bonds	R0140	1 091 727	1 091 727
	Corporate Bonds	R0150	4 401 627	4 401 627
	Structured notes	R0160		
	Deposits to cedants	R0350		
	Insurance and intermediaries receivables	R0360	234 092	234 092
	Reinsurance receivables	R0370		
	Receivables (trade, not insurance)	R0380	52 392	52 392
	Own shares (held directly)	R0390		
	Amounts due in respect of own fund items or initial fund called up	R0400		
	but not yet paid in			
	Cash and cash equivalents	R0410	3 842 386	3 842 386
	Any other assets, not elsewhere shown	R0420		
	Total assets	R0500	9 609 497	9 674 560
Liabilities	Technical provisions – non-life	R0510	1 628 717	1 440 638
	Technical provisions – non-life (excluding health)	R0520	1 628 717	
	Technical provisions calculated as a whole	R0530		
	Best Estimate	R0540	1 312 455	
	Risk margin	R0550	316 262	
	Technical provisions - health (similar to non-life)	R0560		1 440 638
	Contingent liabilities	R0740	296 038	296 038
	Provisions other than technical provisions	R0750		
	Pension benefit obligations	R0760		
	Deposits from reinsurers	R0770		
	Deferred tax liabilities	R0780		
	Derivatives	R0790		
	Debts owed to credit institutions	R0800		
	Financial liabilities other than debts owed to credit institutions	R0810		
	Insurance & intermediaries payables	R0820	4 460	4 460
	Reinsurance payables	R0830		
	Payables (trade, not insurance)	R0840	85 398	85 398
	Subordinated liabilities	R0850		
	Subordinated liabilities not in Basic Own Funds	R0860		
	Subordinated liabilities in Basic Own Funds	R0870		
	Any other liabilities, not elsewhere shown	R0880	9 203	9 203
	Total liabilities	R0900	2 023 817	1 835 738
Excess of	assets over liabilities	R1000	7 585 680	
0		111000	1 000 000	1 000 022

S.05.01.01.01 Non-Life (direct business/accepted proportional reinsurance and accepted non-proportional reinsurance) Z Axis:

				Line of Business	Total
				Miscellaneous	
				financial loss	
			-	C0120	C0200
Premiums written	Gross - Direct Business		R0110	5 103 119	5 103 119
	Gross - Proportional reinsurance acc	•	R0120		
	Gross - Non-proportional reinsurance	accepted	R0130		
	Reinsurers' share		R0140		
	Net		R0200	5 103 119	5 103 119
Premiums earned	Gross - Direct Business		R0210	5 060 615	5 060 615
	Gross - Proportional reinsurance acc		R0220		
	Gross - Non-proportional reinsurance	accepted	R0230		
	Reinsurers' share		R0240		
	Net		R0300	5 060 615	5 060 615
Claims incurred	Gross - Direct Business		R0310	1 164 830	1 164 830
	Gross - Proportional reinsurance acc	epted	R0320		
	Gross - Non-proportional reinsurance	accepted	R0330		
	Reinsurers' share		R0340		
	Net		R0400	1 164 830	1 164 830
Changes in other technical provisions	Gross - Direct Business		R0410		
	Gross - Proportional reinsurance acc	Gross - Proportional reinsurance accepted			
	Gross - Non- proportional reinsurance accepted				
	Reinsurers' share				
	Net				
Expenses incurred		R0550	3 440 971	3 440 971	
	Administrative expenses Gross - Direct Business		R0610	318 675	318 675
		Gross - Proportional reinsurance accepted	R0620		
		Gross - Non-proportional reinsurance accepted	R0630		
		Reinsurers' share	R0640		
		Net	R0700	318 675	318 675
	Investment management expenses	Gross - Direct Business	R0710	4 171	4 171
		Gross - Proportional reinsurance accepted	R0720		
		Gross - Non-proportional reinsurance accepted	R0730		
		Reinsurers' share	R0740		
		Net	R0800	4 171	4 171
	Claims management expenses	Gross - Direct Business	R0810	388 757	388 757
		Gross - Proportional reinsurance accepted	R0820		
		Gross - Non-proportional reinsurance accepted	R0830		
		Reinsurers' share	R0840		
		Net	R0900	388 757	388 757
	Acquisition expenses	Gross - Direct Business	R0910	2 729 368	2 729 368
	· · · · · · · · · · · · · · · · · · ·	Gross - Proportional reinsurance accepted	R0920		
		Gross - Non-proportional reinsurance accepted	R0930		
		Reinsurers' share	R0940		
		Net	R1000	2 729 368	2 729 368
	Overhead expenses	Gross - Direct Business	R1010	2,20,000	2 7 20 000
	e lonioud expenses	Gross - Proportional reinsurance accepted	R1020		
		Gross - Non-proportional reinsurance accepted	R1020		
		Reinsurers' share	R1040		
		Net	R11040		
Other expenses			R1200		
Total expenses			R1200		3 440 971
Intal cypelises			111300		5 440 971

S.05.02.01.01 Home Country - non-life obligations Z Axis:

Home country
Home country
C0080

Premiums written	Gross - Direct Business	R0110	2 076 401	
	Gross - Proportional reinsurance accepted	R0120		
	Gross - Non-proportional reinsurance accepted	R0130		
	Reinsurers' share	R0140		
	Net	R0200	2 076 401	
Premiums earned	Gross - Direct Business	R0210	2 066 855	
	Gross - Proportional reinsurance accepted	R0220		
	Gross - Non-proportional reinsurance accepted	R0230		
	Reinsurers' share	R0240		
	Net	R0300	2 066 855	
Claims incurred	Gross - Direct Business	R0310	395 179	
	Gross - Proportional reinsurance accepted	R0320		
	Gross - Non-proportional reinsurance accepted	R0330		
	Reinsurers' share	R0340		
	Net	R0400	395 179	
Changes in other technical provisions	Gross - Direct Business	R0410		
	Gross - Proportional reinsurance accepted	R0420		
	Gross - Non-proportional reinsurance accepted	R0430		
	Reinsurers' share	R0440		
	Net	R0500		
Expenses incurred	Expenses incurred			
Other expenses	R1200			
Total expenses	Total expenses			

S.05.02.01.02 Top 5 countries (by amount of gross premiums written) - non-life obligations Z Axis:

			Other than home country			
			Country (by a	mount of gross prem	iums written) - non-life	obligations
			DENMARK	GERMANY	IRELAND	NORWAY
			C0090_61	C0090_83	C0090_106	C0090_166
Premiums written	Gross - Direct Business	R0110	2 877 585	252	108 748	40 132
	Gross - Proportional reinsurance accepted	R0120				
	Gross - Non-proportional reinsurance accepted	R0130				
	Reinsurers' share	R0140				
	Net	R0200	2 877 585	252	108 748	40 132
Premiums earned	Gross - Direct Business	R0210	2 844 628	252	108 748	40 132
	Gross - Proportional reinsurance accepted	R0220				
	Gross - Non-proportional reinsurance accepted	R0230				
	Reinsurers' share	R0240				
	Net	R0300	2 844 628	252	108 748	40 132
Claims incurred	Gross - Direct Business	R0310	706 937	121	57 093	5 500
	Gross - Proportional reinsurance accepted	R0320				
	Gross - Non-proportional reinsurance accepted	R0330				
	Reinsurers' share	R0340				
	Net	R0400	706 937	121	57 093	5 500
Changes in other technical provisions	Gross - Direct Business	R0410				
	Gross - Proportional reinsurance accepted	R0420				
	Gross - Non-proportional reinsurance accepted	R0430				
	Reinsurers' share	R0440				
	Net	R0500				
Expenses incurred R0550			1 707 702	106	42 004	9 868
Other expenses		R1200				
Total expenses		R1300				

S.05.02.01.03 Total Top 5 and home country - non-life obligations Z Axis:

Non-life and Health non-SLT Total Top 5 and home country C0140

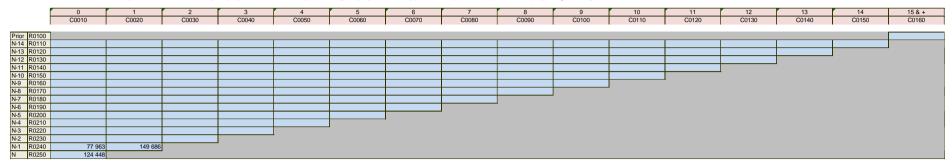
Premiums written	Gross - Direct Business	R0110	5 103 119
	Gross - Proportional reinsurance accepted	R0120	
	Gross - Non-proportional reinsurance accepted	R0130	
	Reinsurers' share	R0140	
	Net	R0200	5 103 119
Premiums earned	Gross - Direct Business	R0210	5 060 615
	Gross - Proportional reinsurance accepted	R0220	
	Gross - Non-proportional reinsurance accepted	R0230	
	Reinsurers' share	R0240	
	Net	R0300	5 060 615
Claims incurred	Gross - Direct Business	R0310	1 164 830
	Gross - Proportional reinsurance accepted	R0320	
	Gross - Non-proportional reinsurance accepted	R0330	
	Reinsurers' share	R0340	
	Net	R0400	1 164 830
Changes in other technical provisions	Gross - Direct Business	R0410	
	Gross - Proportional reinsurance accepted	R0420	
	Gross - Non-proportional reinsurance accepted	R0430	
	Reinsurers' share	R0440	
	Net	R0500	
Expenses incurred			3 440 971
Other expenses			
Total expenses		R1300	3 440 971

S.17.01.01.01 Non-Life Technical Provisions

						Direct business and	Total Non-Life
						accepted	obligation
						Miscellaneous	-
						financial loss	
						00100	00400
Technical provisions calculated as a whole					R0010	C0130	C0180
•	Direct business				R0010		
		tional reinsurance bus	sine	22	R0020		
		roportional reinsurance			R0040		
Total Recoverables from reinsurance/SPV and Finite Re afte				o counterparty default associated to TP calculated as a whole			
Technical provisions calculated as a sum of BE and RM	Best estimate	Premium provisions	G	ross - Total	R0060	(96 349)	(96 349)
				Gross - direct business	R0070	(96 349)	(96 349)
				Gross - accepted proportional reinsurance business	R0080	(22.0.10)	(22.0.10)
			N	et Best Estimate of Premium Provisions	R0150	(96 349)	(96 349)
		Claims provisions		ross - Total	R0160	1 408 804	1 408 804
				Gross - direct business	R0170	1 408 804	1 408 804
				Gross - accepted proportional reinsurance business	R0180		
			N	et Best Estimate of Claims Provisions	R0250	1 408 804	1 408 804
		Total Best estimate - gross Total Best estimate - net		R0260	1 312 455	1 312 455	
				R0270	1 312 455	1 312 455	
	Risk margin				R0280	316 262	316 262
Amount of the transitional on Technical Provisions	TP as a whole			R0290			
	Best estimate			R0300			
	Risk margin				R0310		
Technical provisions - total	Technical provisions - total			R0320	1 628 717	1 628 717	
	Recoverable from reinsurance contract/SPV and Finite Re after the adjustment for expected losses due to counterparty default - total			R0330			
	Technical provisions minus recoverables from reinsurance/SPV and Finite Re- total			R0340	1 628 717	1 628 717	
Line of Business: further segmentation (Homogeneous Risk Groups)					R0350	1	
		s - Total number of ho			R0360	1	
Cash-flows of the Best estimate of Premium Provisions (Gross)	Cash out-flows	Future benefits and c			R0370	707 828	707 828
		Future expenses and other cash-out flows		R0380	1 769 943	1 769 943	
	Cash in-flows	Future premiums			R0390	2 574 121	2 574 121
	Other cash-in flows (incl. Recoverable from salvages and subrogations)				R0400		
Cash-flows of the Best estimate of Claims Provisions (Gross)	Cash out-flows	Future benefits and c	clain	าร	R0410	1 408 804	1 408 804

S.19.01.01.01 Gross Claims Paid (non-cumulative) - Development year (absolute amount)

Z Axis.; Miscellaneous financial loss [direct business and accepted proportional reinsurance]. Accident year [AY], EUR, Not applicable / Expressed in (converted to) reporting currency

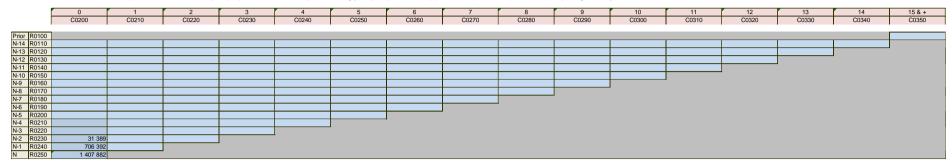


In Current year	Sum of years (cumulative)			
C0170	C0180			

Prior	R0100		
N-14	R0110		
N-13	R0120		
N-12	R0130		
N-11	R0140		
N-10	R0150		
N-9	R0160		
N-8	R0170		
N-7	R0180		
N-6	R0190		
N-5	R0200		
N-4	R0210		
N-3	R0220		
N-2	R0230		
N-1	R0240	149 686	227 649
Ν	R0250	124 448	124 448
Total	R0260	274 134	352 097

S.19.01.01.03 Gross undiscounted Best Estimate Claims Provisions - Development year (absolute amount)

Z Axis:, Miscellaneous financial loss [direct business and accepted proportional reinsurance], Underwriting year [UWY], EUR, Not applicable / Expressed in (converted to) reporting currency



Year end
(discounted data)
C0360

Prior	R0100	
N-14	R0110	
N-13	R0120	
N-12	R0130	
N-11	R0140	
N-10	R0150	
N-9	R0160	
N-8	R0170	
N-7	R0180	
N-6	R0190	
N-5	R0200	
N-4	R0210	
N-3	R0220	
N-2	R0230	
N-1	R0240	
Ν	R0250	1 408 804
Total	R0260	1 408 804

S.23.01.01.01 Own funds

Z Axis:

			Total	Tier 1 - unrestricted	Tier 1 - restricted	Tier 2	Tier 3
			C0010	C0020	C0030	C0040	C0050
Basic own funds before deduction for participations in other	Ordinary share capital (gross of own shares)	R0010	5 550 000	5 550 000			
financial sector as foreseen in article 68 of Delegated							
Regulation 2015/35		Dagag	0.000.000	0.000.000			
	Share premium account related to ordinary share capital	R0030	2 000 000	2 000 000			
	Initial funds, members' contributions or the equivalent basic	R0040					-
	own - fund item for mutual and mutual-type undertakings						
	Subordinated mutual member accounts	R0050					
	Surplus funds	R0070					
	Preference shares	R0090					
	Share premium account related to preference shares	R0110					
	Reconciliation reserve	R0130	35 680	35 680			
	Subordinated liabilities	R0140					
	An amount equal to the value of net deferred tax assets	R0160					
	Other own fund items approved by the supervisory authority	R0180					
	as basic own funds not specified above						
Own funds from the financial statements that should not be	Own funds from the financial statements that should not be	R0220				•	•
represented by the reconciliation reserve and do not meet	represented by the reconciliation reserve and do not meet						
the criteria to be classified as Solvency II own funds	the criteria to be classified as Solvency II own funds						
Deductions	Deductions for participations in financial and credit	R0230					
	institutions						
Total basic own funds after deductions		R0290	7 585 680	7 585 680			
	Other ancillary own funds	R0390					
Total ancillary own funds		R0400					
Available and eligible own funds	Total available own funds to meet the SCR	R0500	7 585 680	7 585 680			
	Total available own funds to meet the MCR	R0510	7 585 680	7 585 680			
	Total eligible own funds to meet the SCR	R0540	7 585 680	7 585 680			
	Total eligible own funds to meet the MCR	R0550	7 585 680	7 585 680			
SCR		R0580	4 923 439				
MCR		R0600	3 700 000				
Ratio of Eligible own funds to SCR		R0620	154,07%				
Ratio of Eligible own funds to MCR		R0640	205,02%				

S.23.01.01.02 Reconciliation reserve

Z Axis:

C0060

Reconciliation reserve	Excess of assets over liabilities	R0700	7 585 680
	Own shares (held directly and indirectly)	R0710	
	Foreseeable dividends, distributions and charges	R0720	
	Other basic own fund items	R0730	7 550 000
	Adjustment for restricted own fund items in respect of	R0740	
	matching adjustment portfolios and ring fenced funds		
Reconciliation reserve		R0760	35 680
Expected profits	Expected profits included in future premiums (EPIFP) - Life	R0770	
	business		
	Expected profits included in future premiums (EPIFP) - Non-	R0780	
	life business		
Total Expected profits in	cluded in future premiums (EPIFP)	R0790	

S.25.01.01.01 Basic Solvency Capital Requirement

Z Axis:, No

Net solvency	Gross solvency	Allocation from
capital requirement	capital requirement	adjustments due to
		RFF and Matching
		adjustments
		portfolios
C0030	C0040	C0050

Market risk	R0010	687 728	687 728	
Counterparty default risk	R0020	150 014	150 014	
Life underwriting risk	R0030	0	0	
Health underwriting risk	R0040	0	0	
Non-life underwriting risk	R0050	4 429 789	4 429 789	
Diversification	R0060	(539 120)	(539 120)	
Intangible asset risk	R0070			
Basic Solvency Capital Requirement	R0100	4 728 410	4 728 410	

S.25.01.01.02 Calculation of Solvency Capital Requirement

Z Axis:, No

			Value
			C0100
Adjustment due to RFF/MAP	nSCR aggregation	R0120	
Operational risk		R0130	195 029
Loss-absorbing capacity of te	chnical provisions	R0140	
Loss-absorbing capacity of de		R0150	0
Capital requirement for busine	ess operated in accordance with Art. 4 of Directive 2003/41/EC	R0160	
Solvency Capital Requiremen	t excluding capital add-on	R0200	4 923 439
Capital add-on already set		R0210	
Solvency capital requirement		R0220	4 923 439
Other information on SCR	Capital requirement for duration-based equity risk sub-module	R0400	
	Total amount of Notional Solvency Capital Requirements for remaining part	R0410	
	Total amount of Notional Solvency Capital Requirements for ring fenced funds	R0420	
	Total amount of Notional Solvency Capital Requirements for matching adjustment portfolios	R0430	
	Diversification effects due to RFF nSCR aggregation for article 304	R0440	
	Method used to calculate the adjustment due to RFF/MAP nSCR aggregation	R0450	
	Net future discretionary benefits	R0460	

S.28.01.01.01 Linear formula component for non-life insurance and reinsurance obligations

MCR	components
	C0010

Solvency II MCRNL Result R0010 866 697

S.28.01.01.02 Background information

Z Axis:

		Background	l information
		Net (of	Net (of reinsurance)
		reinsurance/SPV)	written premiums in
		best estimate and	the last 12 months
		TP calculated as a	
		whole	
		C0020	C0030
Medical expense insurance and proportional reinsurance	R0020	0	0
Income protection insurance and proportional reinsurance	R0030	0	0
Workers' compensation insurance and proportional	R0040	0	0
reinsurance	Deeco		
Motor vehicle liability insurance and proportional	R0050	0	0
reinsurance	Dooco	0	0
Other motor insurance and proportional reinsurance	R0060	0	0
Marine, aviation and transport insurance and proportional reinsurance	R0070	0	0
Fire and other damage to property insurance and	R0080	0	0
	RUUOU	0	0
proportional reinsurance General liability insurance and proportional reinsurance	R0090	0	0
	RUU9U	0	0
Credit and suretyship insurance and proportional	R0100	0	0
reinsurance			
Legal expenses insurance and proportional reinsurance	R0110	0	0
Assistance and proportional reinsurance	R0120	0	0
Miscellaneous financial loss insurance and proportional	R0130	1 312 455	5 103 119
reinsurance			
Non-proportional health reinsurance	R0140	0	0
Non-proportional casualty reinsurance	R0150	0	0
Non-proportional marine, aviation and transport reinsurance	R0160	0	0
Non-proportional property reinsurance	R0170	0	0

S.28.01.01.05 Overall MCR calculation

Z Axis:

		C0070
	Dopoo	000 007
Linear MCR	R0300	866 697
SCR	R0310	4 923 439
MCR cap	R0320	2 215 547
MCR floor	R0330	1 230 860
Combined MCR	R0340	1 230 860
Absolute floor of the MCR	R0350	3 700 000
Minimum Capital Requirement	R0400	3 700 000